A comprehensive & objective rating of the Elected Representatives' performance



# DELHI

REPORT CARD

MLA RATINGS 2016





Praja is a non-partisan organisation working towards enabling accountable governance since 1999. Praja empowers citizens to participate in governance by providing knowledge and perspective so that they can become politically active and involved beyond the ballot box. It undertakes extensive research and highlights civic issues to build the awareness of, and mobilize action by the government and elected representatives.

#### THE PROBLEM

Praja believes that uninformed and disengaged elected representatives and administration, rather than existing systems or policies, are responsible for the lack of good governance. Additionally, there is a paucity of tools to facilitate effective interaction between citizens and the local government.

#### **PRAJA's RESPONSE**

Praja conducts data driven research and provides information on civic issues to citizens, media, and government administration and works with elected representatives to identify and address inefficiencies in their work processes, bridge the information gaps, and aid them in taking corrective measures.

#### **HOW DID IT EVOLVE?**

Praja, along with the

1999

Brihan Mumbai Municipal

Corporation (BMC).

created Mumbai's first

Citizen Charter

2003

Teamed up with BMC and built its citizen's grievance redressal mechanism, The Online Complaint and Management System (OCMS), and conducted complaint audits in the ensuing years

Published Mumbai Citizen's Handbook to Dialogue; launched demystify governance in Mumbai; About 2 lakh copies distributed

2005

Initiated Praja CitvScan, an online collation of extensive data on civic and security Issues In Mumbai: Published Councilor handbook; Chapter to replicate and annual report cards on MLAs, and Councilors

2008

Conducted workshops with elected representatives, educating them on policies and roles; started the Delhi the model developed

2014

# TABLE OF CONTENTS

| Chapter   | Pg. No. |
|---|---------|
| The Team  | 2       |
| Why was a Report Card needed and what does it contain?          | 3       |
| Foreword  | 4       |
| Acknowledgements  | 6       |
| Assessing the performance of the MLAs objectively               | 7       |
| Profiles and Performance of MLAs                                | 8       |
| How to read the Ranking Page                                    | 12      |
| Key Analysis  | 44      |
| The Methodology   | 53      |
| (1) The Matrix - Scale of Ranking                               | 53      |
| (2) Parameters for Past Records as per Affidavit                | 56      |
| (3) Parameters for Present Performance in the State Legislature | 57      |
| (4) Parameters for People's Perception as per Opinion Poll      | 61      |
| (5) Parameters for Negative Marking                             | 67      |

# THE TEAM

# WHY WAS A REPORT CARD NEEDED AND WHAT DOES IT CONTAIN?

#### Advisors

#### Anuj Bhagwati

Trustee, Praja Foundation; Entrepreneur

#### Dr. C. R. Sridhar

Market Research Professional

#### **Dhruv Mundra**

Entrepreneur

#### Iris Madeira

Trustee, Praja Foundation; Education Consultant, Board of Advisor's Centre for Civil Society

#### Jamal Mecklai

Trustee, Praja Foundation; Foreign Exchange Consultant

## Juju Basu

Advertising Professional

#### K. M. S. (Titoo) Ahluwalia

Former Chairman & CEO A.C. Nielsen ORG-MARG

#### **Mustafa Doctor**

Advocate

#### Nitai Mehta

Managing Trustee, Praja Foundation; Entrepreneur

#### Rajan Mehra

Entrepreneur

#### Sumangali Gada

Founder Trustee, Praja Foundation; Entrepreneur

#### Dr. Suma Chitnis

Social Scientist & former Vice Chancellor, SNDT University

# Vinay Sanghi

Entrepreneur

#### Vivek Asrani

Trustee, Praja Foundation; Entrepreneur

## Market Research Agency

Hansa Research

#### **Ashok Das**

Managing Director, Hansa Research

#### **Anjan Ghosh**

Senior Vice President, Hansa Research

And the rest of the Hansa team including

Tanushree Prasad, Tarun Shroff, Joy Chakraborty, Harish Singh, Vinod Kumar, Shailendra Singh and Pradeep Kumar

# Praja Team

#### Milind Mhaske.

Project Director, Praja Foundation

#### Priyanka Sharma,

Sr. Programme Manager, Praja Foundation

#### Anjali Srivastava,

Sr. Project Officer, Praja Foundation

And rest of the Praja Team including

Anubhav Jain, Anubhooti, Dakshata Bhosale, Eknath Pawar, Foram Majmudar, Ganesh Jadhav, Mahesh Bhaskar, Nilam Mirashi, Nural Hoda, Pradeep Agrahari, Pragati Waive, Pranali Adhatrao, Pravin Sawant, Rahul Kannaujiya, Rakesh Gaikwad, Rakesh Pote, Rashmi Kapoor, Ruchita Bait, Rupesh Kumar, Shivali Bagayatkar, Smita Javeri, Swapneel Thakur and Vipul Gharat.

The People of India have had Elected Representatives representing them in various bodies from the parliament to the panchayat for the last 60 years.

These representatives have deliberated, debated, questioned, proposed new laws, passed new laws and governed the nation at all levels using the mechanisms given to them by the Constitution of India. The 1950 constitution which we gave to ourselves laid out the way in which we would govern ourselves. In the last three decades we have seen a steady decline in the quality of governance due to various reasons, prime amongst them being commercialisation of politics and criminalisation of politics, this has created a huge governance deficit in our country.

The Electorate has remained a silent witness for most part of this and are feeling let down and frustrated by the Government and the elected representatives.

The time when the citizen has a 'real' say, is during elections which happens once in five years. The elections are the only time when the elected representatives are appraised for their performance in the corresponding term by the electorate.

Looking at the growing problems of Governance and the ever increasing needs of the citizens there is a need of a continuous dialogue and appraisal of the working of the elected representatives.

It is this need of continuous dialogue and appraisal that made Praja develop this Report Card.

Performance Appraisal of Elected Representatives has become the need of the hour.

This appraisal has been done keeping in mind the constitutional role and responsibility of the elected representatives and the opinion of their electorate. We firmly believe in receiving every feedback to improve this appraisal system.

We believe this Report Card which we will be publishing every year will give to the citizens, elected representatives, political parties and the government valuable feedback on the functioning of the elected representatives. We also hope that it will set standards and bench marks of the performance of the elected representatives not only in Delhi but across the country.

# **FOREWORD**

Delhi, we are happy to present the first annual report card of the performance of MLAs' (Members of Legislative Assembly) of the State Assembly. In many ways this Report Card is a unique Statement, which reflects the quality of Governance, performance of the elected representatives (during 24<sup>th</sup> February 2015 to 22<sup>nd</sup> December 2015 in the assembly), backgrounds of the elected representatives, perceptions of the citizens of Delhi (through a perception survey of 29,950 households) on the working of the government and their elected representatives.

As far as Praja is concerned it is the first time we are doing a report card of the elected representatives of an entire state; while, in Mumbai, since 2011, we only do for Mumbai city MLAs.

This report card is further unique because it is a ranking and rating of the elected representatives of a government, which has got a mandate like no other.

The Aam Admi Party (AAP) won 67 out of 70 seats in the Delhi Assembly. The result was a reflection of an intense desire on part of the people of Delhi to bring a new change from old politics and old way of governance which was perceived to be incompetent, corrupt, and lacked accountability.

This result changed Indian politics forever, no longer can old parties believe that they are indispensible. The result shattered that myth.

Has AAP lived up to the desire of the people of Delhi?

If one analyses the data we find;

- There are 3 MLAs who have not raised any issues in the assembly in 2015 and 16 who have only raised 1 to 5 issues. If deliberations is the most important role of an Elected Representative and we find that nearly 33% of the MLAs who we have ranked are hardly participating in Deliberations it is a sad reflection of their performance.
- Quality of Issues raised, this to us is the most important part of the ranking system of Praja. Here we find that 72% of the MLAs are underperforming. The details of how we define the quality of issues raised are given in the appendix of this book. It is interesting to note that while comparing the quality of issues raised in Mumbai, the Mumbai MLAs are doing far better.

- The cornerstone on which the new government was elected by the citizens of Delhi was clean politics, unfortunately this is not being reflected in its 20 out of 58 MLAs ranked (in this report card) have criminal records, the worrying part is that 14 (including 4 MLAs who had earlier FIRs registered against them) of them have got this record after getting elected. The MLAs are defenders of the constitution and they must not resort the use of extra-legal methods.
- When the performance in the state assembly is compared with delivery of services we find a significant gap. While there were 150,885 complaints registered for water supply, there were only 33 issues raised by MLAs. Or in the case of 'drainage chokes, blockages & cleaning and overflowing manholes' where there were 19,327 citizen complaints, only 5 issues were raised by our city's MLAs in 2015. Or the most surprising of all, in the case of 'Mosquito Nuisance & Fogging' where there were 10,102 complaints, there were no issues raised by any MLA across the previous year.

One understands that Delhi has a very complex multi-layered Governance system, we have the three Municipal Corporations, the State Assembly, DDA (Delhi Development Authority) and the Central Government all playing important and often overlapping roles in the Governing of Delhi. If we add to that the bitter rivalry between the established political parties and the new entrant AAP it is very difficult to govern this City. Even so we believe that AAP still has ways in making a substantive difference in the areas they have control.

The electoral verdict of the people of Delhi reflected an intense desire for change and getting a government with a difference, what our data is showing that AAP is not being different than the other main stream parties. We are seeing the same issues that plague the other political establishments.

One hopes that for the people of Delhi and more importantly for Good Governance in Delhi that AAP can reset itself so as not to go down the same line as others have. The failure of this would be a crushing of hope for all Indians who believe in a new form of democratic process in India.

NITAI MEHTA, Managing Trustee, Praja Foundation

# **ACKNOWLEDGEMENTS**

Never doubt that a small group of thoughtful, committed citizens can change the world; indeed, it's the only thing that ever has.

- Margaret Mead

The change comes when people stand up and demand for it, and then strive to get it. Today we are at that juncture of history where time demands that we stand up and demand that change and go and get it.

Individuals involved in developing this report card strongly believe that they cannot just wait and remain mute spectators when time is demanding action from them. All of them have come together to develop this report card with a over-arching belief in the Constitution of India and the opportunity it creates for improved and efficient governance – the mean towards achieving the high ideals of the constitution – Justice, Liberty, Equality and Fraternity.

This book is a compilation of sincere, concerned efforts of the Core Praja Team. We would like to particularly appreciate the guidance of: Dr. C R Sridhar, KMS (Titoo) Ahluwalia and Dr. Suma Chitnis. And also to Praja's Advisors for their active support.

We would like to thank our partner organisation, Initiatives of Change (IC) Centre for Governance, a prominent organisation working on improving governance structures.

It is important here to acknowledge Hansa Research for conducting the opinion poll. It is also very important to acknowledge the support of Vakils for doing a splendid publishing work.

Praja has obtained much of the data used in compiling this report card through Right to Information Act, 2005; without which sourcing information on the MLAs would have been very difficult. Hence it is very important to acknowledge the RTI Act and everyone involved, especially from the civil society, in bringing such a strong legislation. Also to those government officials who believe in the RTI Act and strive for its effective implementation.

Very importantly, Praja Foundation appreciates the support given by:





# STIFTUNG FÜR DIE FREIHEIT

Narotam Sekhsaria Foundation

Madhu Mehta Foundation



Tata Trusts have supported Praja Foundation in this project. The Trusts believe in a society of well-informed citizens and it is to this effect that Tata Trusts supports Praja's efforts to communicate with and enable citizens to interact with their administration through innovative and effective methods.

# ASSESSING THE PERFORMANCE OF MLAS OBJECTIVELY

The air in India is thick with criticism of politicians. The question that arises is: how can the performance of our elected representatives be assessed objectively? Surely the right way cannot be by asking them for their opinion of themselves. Nor is it adequate to get a few political pundits (who may have their own angles) to evaluate them.

The only way such an assessment can be done in a manner that is, and is seen to be, unbiased and credible, is through a systematic and transparent study undertaken independently by respected professionals. That is precisely what The Praja Report Card seeks to accomplish.

The ratings of the MLA's are based on:

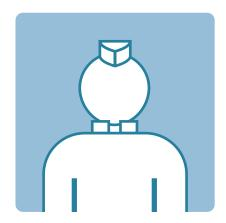
- (a) Data accessed through RTI on attendance of Assembly sessions, number and type of issues raised, use of discretionary funds, etc.
- (b) Personal interviews with 29,950 citizens of Delhi conducted by a reputed survey research organisation, to investigate the views of citizens on their elected representatives.

We believe the Report Card is an important step forward in promoting accountability and transparency in the political governance of the country.

K.M.S. (TITOO) AHLUWALIA, Formerly Chairman & CEO of A.C. Nielsen ORG-MARG

# DETAILS OF MLAS WHO HAVE NOT BEEN CONSIDER IN REPORT CARD

# PROFILES AND PERFORMANCE OF MLAs




Of the total 70 MLAs from the city, the overall scaling is done for 58; while eleven MLAs who are ministers, Speaker & Deputy Speaker (hence do not ask any questions to the government or raise any issues in the house) and one MLA representing Cantonment Board (where survey was not conducted). Were not ranked.

MLAs' education, profession, constituency details, date of birth, age & birth place have been taken from the affidavit submitted by the candidate during the election and/or from Delhi assembly website.

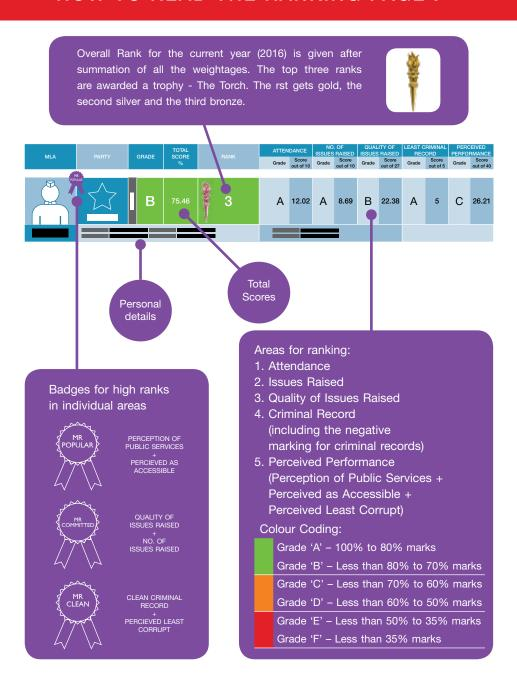
For understanding details on the ranking and scales of the marking kindly go to the section of methodology.


| Name            | Party | Details  | Reasons   |
|-----------------|-------|--|---|
| Arvind Kejriwal | AAP   | Born: 16 <sup>th</sup> August, 1968 Birth Place: Village Siwani, Distt. Bhiwani (Haryana) Education: B.Tech Mechanical Engineering Profession: Political Activist (Ex- Chief Minister of Delhi) Constituency: 40 (Area: New Delhi) | Chief Minister<br>(from<br>16/2/2015<br>to till date) |
|                 |       | Born: 20 <sup>th</sup> March, 1976   | Minister  |
|                 |       | Birth Place: Delhi   | (from   |
| - F             | AAD   | Education: B.A.  | 16/2/2015<br>to                                       |
|                 | AAP   | Profession: Business   | 31/8/2015)  |
|                 |       | Zone: City   |   |
|                 |       | Constituency: 21   |   |
| Asim Ahmed Khan |       | (Area: Matia Mahal)  |   |
|                 |       | Born: 11 <sup>th</sup> March. 1974   | Deputy  |
|                 |       | Birth Place: Samastipur, Bihar   | Speaker   |
| @.              | AAP   | Education: B.A.  | (from<br>16/2/2015                                    |
| 3/              | AAP   | Profession: Ex. MLA  | to  |
|                 |       | Zone: Rohini   | 10/6/2016)  |
|                 |       | Constituency: 14   |   |
| Bandana Kumari  |       | (Area: Shalimar Bagh)  |   |
|                 |       | Born: 10 <sup>th</sup> May,1975  | Minister  |
|                 |       | Birth Place: Gobardih,   | (from   |
|                 | AAD   | Mau (U.P.)   | 16/2/2015<br>to till date)                            |
| Comment         | AAP   | Education: Post Graduate   | ,   |
|                 |       | Profession: Social Worker  |   |
|                 |       | Zone: Shahdara North   |   |
| Gopal Rai       |       | Constituency: 67 (Area: Babarpur)  |   |
|                 |       | · ·  |   |

| Name                 | Party                                 | Details   | Reasons                    |  |  |  |  |  |  |  |
|----------------------|---------------------------------------|---|----------------------------|--|--|--|--|--|--|--|
|                      |                                       | Born: 21st May, 1981                            | Minister                   |  |  |  |  |  |  |  |
|                      |                                       | Birth Place: Delhi                              | (from<br>20/10/2015        |  |  |  |  |  |  |  |
|                      | AAP                                   | Education: Bachelor of Business Studies         | to till date)              |  |  |  |  |  |  |  |
|                      |                                       | Profession: Business                            |                            |  |  |  |  |  |  |  |
|                      |                                       | Zone: Sadar Paharganj                           |                            |  |  |  |  |  |  |  |
| Imran Hussain        |                                       | Constituency: 22<br>(Area: Ballimaran)          |                            |  |  |  |  |  |  |  |
|                      |                                       | Born: 12 <sup>th</sup> April, 1966              | Minister                   |  |  |  |  |  |  |  |
| ्व यसका              |                                       | Birth Place: Uttar Pradesh                      | (from<br>16/2/2015         |  |  |  |  |  |  |  |
| 6                    | AAP                                   | Education: L.L.B                                | to                         |  |  |  |  |  |  |  |
| (A)                  | A441                                  | Profession: Self Employed                       | 31/8/2015)                 |  |  |  |  |  |  |  |
|                      |                                       | Zone: Civil Line                                |                            |  |  |  |  |  |  |  |
| 1. 12 L              |                                       | Constituency: 16<br>(Area: Tri Nagar)           |                            |  |  |  |  |  |  |  |
| Jitender Singh Tomar |                                       | D 40hN 1 4000                                   |                            |  |  |  |  |  |  |  |
|                      | e. Register was                       | Born: 13 <sup>th</sup> November 1980            | Minister                   |  |  |  |  |  |  |  |
| वर्ग अ               |                                       | Birth Place: Delhi                              | (from<br>31/8/2015         |  |  |  |  |  |  |  |
| (000)                | AAP                                   | Education: M.A. (Social Work)                   | to till date)              |  |  |  |  |  |  |  |
|                      |                                       | Profession: Social Work                         |                            |  |  |  |  |  |  |  |
| 相从 相違                |                                       | Zone: Shahdara North                            |                            |  |  |  |  |  |  |  |
| Kapil Mishra         |                                       | Constituency: 70<br>(Area: Karawal Nagar)       |                            |  |  |  |  |  |  |  |
|                      | 1 1 1 1 1 1 1 1 1 1 1 1 1 1 1 1 1 1 1 | Age: 43   | Deputy Chief               |  |  |  |  |  |  |  |
|                      |                                       | Education: Diploma In Journalism                | Minister<br>(from          |  |  |  |  |  |  |  |
|                      | AAP                                   | Profession: Social Service & Political Activist | 16/2/2015<br>to till date) |  |  |  |  |  |  |  |
| Les R                |                                       | Zone: Shahdara South                            |                            |  |  |  |  |  |  |  |
| water the second     |                                       | Constituency: 57<br>(Area: Patparganj)          |                            |  |  |  |  |  |  |  |
| Manish Sisodia       |                                       |   |                            |  |  |  |  |  |  |  |



# **HOW TO READ THE RANKING PAGE:**





| MLA                       | PARTY  | GRADE                              | TOTAL<br>SCORE   | RANK     | ATTEN   | DANCE                      |              | OF<br>RAISED       |       | ITY OF<br>RAISED   | LEAST C<br>REC |                   |       | CEIVED<br>RMANCE   |  |
|---------------------------|--|------------------------------------|------------------|----------|---|----------------------------|--------------|--------------------|-------|--------------------|----------------|-------------------|-------|--------------------|--|
| IVILA                     | TAIIII   | GIADE                              | %                | HAINIX   | Grade   | Score<br>out of 10         | Grade        | Score<br>out of 10 | Grade | Score<br>out of 27 | Grade          | Score<br>out of 5 | Grade | Score<br>out of 40 |  |
| CLE                       | AAP  | 2016<br><b>C</b>                   | 67.14            | 14       | Α   | 8                          | Α            | 8.90               | D     | 16.03              | Α              | 5                 | С     | 26.21              |  |
| Adarsh Shastri            | Date of Birth: 16th Octo<br>Edu.: Post Graduate, P   |                                    |                  | Worker   |   | ajafgarh,<br>uency No.: 3  | 33, (Area: D | Owarka)            |       |                    |                |                   |       |                    |  |
| M<br>POPL                 |  |                                    |                  |          |   |                            |              |                    |       |                    |                |                   |       |                    |  |
|                           | AAP  | 2016<br>C                          | 67.20            | 13       | А   | 10                         | D            | 5.63               | Е     | 12.23              | Α              | 5                 | В     | 28.35              |  |
| Ajay Dutt                 | Date of Birth: 14th July,<br>Edu.: M.B.A. (Executive |                                    |                  |          | Zone: S<br>Constitu   |                            | 18, (Area: A | Ambedkar N         | agar) |                    |                |                   |       |                    |  |
|                           |  |                                    |                  |          |   |                            |              |                    |       |                    |                |                   |       |                    |  |
|                           | AAP  | 2016                               | 58.79            | 27       | А   | 10                         | F            | 1.81               | F     | 7.07               | Α              | 5                 | С     | 27.91              |  |
| Ajesh Yadav               | Date of Birth: 15th July Edu.: B.A.(P), Profession   | 1967, Birth Place:<br>on: Business | Libaspur Village | , Delhi, | Zone: C<br>Constitu   | ivil Line,<br>uency No.: 5 | 5, (Area: Ba | adli)              |       |                    |                |                   |       |                    |  |
|                           |  |                                    |                  |          |   |                            |              |                    |       |                    |                |                   |       |                    |  |
|                           | AAP  | 2016                               | 43.47            | 55       | С   | 6                          | Е            | 4.54               | F     | 9.30               | F              | -10               | С     | 26.64              |  |
| Akhilesh Pati<br>Tripathi | Age: 31,<br>Edu.: M.A., Profession:                  | : Social Worker                    |                  |          | Zone: Civil Line,<br>Constituency No.: 18, (Area: Model Town) |                            |              |                    |       |                    |                |                   |       |                    |  |

|                     | PARTY GR  | ODADE            | TOTAL              | DANK                       | ATTEN   | DANCE                      |              | . OF<br>RAISED     |       | ITY OF             |       | RIMINAL           |       | CEIVED<br>RMANCE   |  |
|---------------------|---|------------------|--------------------|----------------------------|---|----------------------------|--------------|--------------------|-------|--------------------|-------|-------------------|-------|--------------------|--|
| MLA                 | PARTY   | GRADE            | SCORE<br>%         | RANK                       | Grade   | Score<br>out of 10         | Grade        | Score<br>out of 10 | Grade | Score<br>out of 27 | Grade | Score<br>out of 5 | Grade | Score<br>out of 40 |  |
|                     | AAP   | 2016<br><b>C</b> | 68.76              | 10                         | Α   | 10                         | Α            | 9.63               | С     | 16.74              | F     | 0                 | С     | 25.40              |  |
| Alka Lamba          | Date of Birth: 21st Sept<br>Edu.: M.Sc., M.Ed, Pro            |                  |                    |                            | Zone: C<br>Constitu                                     |                            | 20, (Area: C | Chandi Chov        | wk)   |                    |       |                   |       |                    |  |
| POPU                |   | 2016             | 51.38              | 49                         | С   | 6                          | F            | 1.81               | F     | 5.69               | С     | 3                 | С     | 27.88              |  |
| Amanatullah<br>Khan | Date of Birth: 10th Janu<br>Edu.: HSC, Profession:            |                  | lace: Vill. Aghwai | n Pur, Distt. Meerut U.P., | Zone: C<br>Constitu                                     | entral,<br>iency No.: 5    | 54, (Area: C | Okhla)             |       |                    |       |                   |       |                    |  |
|                     | AAP   | 2016<br><b>B</b> | 70.40              | 6                          | Α   | 10                         | В            | 7.63               | D     | 14.41              | А     | 5                 | С     | 26.37              |  |
| Anil Kumar Bajpai   | Date of Birth: 02 <sup>nd</sup> July, Edu.: B.A., Profession: |                  |                    | bad (UP),                  |   | hahdara So<br>iency No.: 6 |              | Bandhi Naga        | ar)   |                    |       |                   |       |                    |  |
|                     | AAP   | 2016<br><b>C</b> | 66.61              | 16                         | Α   | 10                         | В            | 7.81               | Е     | 13.29              | А     | 5                 | С     | 26.50              |  |
| Avtar Singh         | Date of Birth: 18th Febu<br>Edu.: Under Matric, Pro           |                  |                    |                            | Zone: Central,<br>Constituency No.: 51, (Area: Kalkaji) |                            |              |                    |       |                    |       |                   |       |                    |  |

16

|                            | D4.DT1/   | 00105            | TOTAL             | DANK                      | ATTEN   | DANCE                     |              | . OF<br>RAISED     |       | ITY OF<br>RAISED   |       | RIMINAL           |       | CEIVED<br>RMANCE   |  |  |
|----------------------------|---|------------------|-------------------|---------------------------|---|---------------------------|--------------|--------------------|-------|--------------------|-------|-------------------|-------|--------------------|--|--|
| MLA                        | PARTY   | GRADE            | SCORE<br>%        | RANK                      | Grade   | Score<br>out of 10        | Grade        | Score<br>out of 10 | Grade | Score<br>out of 27 | Grade | Score<br>out of 5 | Grade | Score<br>out of 40 |  |  |
|                            | AAP   | 2016<br><b>B</b> | 70.27             | 7                         | А   | 10                        | Α            | 9.27               | С     | 16.44              | А     | 5                 | С     | 26.55              |  |  |
| Bhavna Gaur                | Date of Birth: 02 <sup>nd</sup> Dec<br>Edu.: B.Ed., Profession  |                  | n Place: Palam, N | lew Delhi,                |   | ajafgarh,<br>ıency No.: 3 | 37, (Area: F | Palam)             |       |                    |       |                   |       |                    |  |  |
|                            | AAP   | 2016<br><b>C</b> | 63.92             | 22                        | А   | 10                        | С            | 6.36               | Ε     | 12.55              | А     | 5                 | С     | 27.01              |  |  |
| Devinder Kumar<br>Sehrawat | Date of Birth: 30th Octo<br>Edu.: B.Sc., M.Sc., But             |                  |                   | ocial Activist            | Zone: Najafgarh,<br>Constituency No.: 36, (Area: Bijwasan)      |                           |              |                    |       |                    |       |                   |       |                    |  |  |
|                            | AAP   | 2016             | 53.53             | 39                        | А   | 10                        | F            | 0.54               | F     | 7.23               | Α     | 5                 | С     | 27.76              |  |  |
| Dinesh Mohaniya            | Date of Birth: 31st Dece<br>Edu.: HSC, Profession               |                  | Place: Delhi,     |                           | Zone: C<br>Constitu   |                           | 19, (Area: S | Sangam Viha        | ar)   |                    |       |                   |       |                    |  |  |
|                            | AAP   | 2016<br><b>C</b> | 66.79             | 15                        | А   | 10                        | С            | 6.36               | Е     | 12.65              | А     | 5                 | С     | 24.78              |  |  |
| Fateh Singh                | Date of Birth: 30 <sup>th</sup> Dece<br>Edu.: B.A., Profession: |                  | Place: Village Bh | ikan Pur Distt. Gaziabad, | Zone: Shahdara North,<br>Constituency No.: 68, (Area: Gokalpur) |                           |              |                    |       |                    |       |                   |       |                    |  |  |

18

|                       | DADTV  | ODARE                                    | TOTAL                    | DANK        | ATTEN               | DANCE                      |              | O. OF<br>RAISED    |       | ITY OF<br>RAISED   |       | RIMINAL           |       | CEIVED<br>RMANCE   |  |  |
|-----------------------|--|--|--------------------------|-------------|---------------------|----------------------------|--------------|--------------------|-------|--------------------|-------|-------------------|-------|--------------------|--|--|
| MLA                   | PARTY  | GRADE                                    | SCORE<br>%               | RANK        | Grade               | Score<br>out of 10         | Grade        | Score<br>out of 10 | Grade | Score<br>out of 27 | Grade | Score<br>out of 5 | Grade | Score<br>out of 40 |  |  |
|                       | AAP  | 2016                                     | 57.63                    | 29          | Α                   | 10                         | E            | 3.81               | F     | 9.00               | А     | 5                 | С     | 24.82              |  |  |
| Girish Soni           | Date of Birth: 03rd Dece<br>Edu.: SSC, I.T.I Refrige<br>Profession: Self Manuf | eration & Air-condit                     | ioning,                  | ds          | Zone: W<br>Constitu | /est,<br>iency No.: 2      | ?6, (Area: N | Лadipur)           |       |                    |       |                   |       |                    |  |  |
|                       |  | J J                                      |                          |             |                     |                            |              |                    |       |                    |       |                   |       |                    |  |  |
|                       | AAP  | 2016<br><b>C</b>                         | 63.64                    | 23          | А                   | 10                         | Α            | 8.90               | D     | 16.03              | F     | 0                 | D     | 23.71              |  |  |
| Gulab Singh           | Date of Birth: 30 <sup>th</sup> Octo   |  | lace: Ghuman He          | era, Delhi, |                     | ajafgarh ,<br>ıency No.: 3 | 34, (Area: N | ∕latiala)          |       |                    |       |                   |       |                    |  |  |
|                       | AAP  | 2016<br>D                                | 51.41                    | 48          | Α                   | 10                         | F            | 0.72               | F     | 7.47               | А     | 5                 | С     | 24.22              |  |  |
| Hazari Lal<br>Chauhan | Date of Birth: 10th May,<br>Edu.: Ninth, Profession                            |  |                          | lhi,        |                     | arol Bagh,<br>ıency No.: 2 | 24, (Area: F | Patel Nagar        | (SC)) |                    |       |                   |       |                    |  |  |
|                       |  |  |                          |             |                     |                            |              |                    |       |                    |       |                   |       |                    |  |  |
|                       | AAP  | 2016<br>D                                | 53.35                    | 40          | Е                   | 4                          | Α            | 8.36               | D     | 13.86              | F     | -5                | С     | 25.13              |  |  |
| Jagdeep Singh         | Date of Birth: 31st May<br>Edu.: HSC, Profession:                              | 1971, Birth Place:<br>: Self Employed (E | Ambala Cantt.,<br>x-MLA) |             | Zone: W<br>Constitu | lest,<br>lency No.: 2      | 28, (Area: H | Hari Nagar)        |       |                    |       |                   |       |                    |  |  |

| MIA             | DARTV  | ODADE                         | TOTAL             | DANK       | ATTEN   | DANCE                      |              | . OF<br>RAISED     |       | ITY OF<br>RAISED   |       | RIMINAL           |       | CEIVED<br>RMANCE   |  |
|-----------------|--|-------------------------------|-------------------|------------|---|----------------------------|--------------|--------------------|-------|--------------------|-------|-------------------|-------|--------------------|--|
| MLA             | PARTY  | GRADE                         | SCORE<br>%        | RANK       | Grade   | Score<br>out of 10         | Grade        | Score<br>out of 10 | Grade | Score<br>out of 27 | Grade | Score<br>out of 5 | Grade | Score<br>out of 40 |  |
| COMMI           |  | 2016<br><b>B</b>              | 71.87             | 2          | Α   | 10                         | А            | 10                 | С     | 17.71              | А     | 5                 | D     | 22.17              |  |
| Jagdish Pradhan | Date of Birth: 4th July, 1<br>Edu.: SSC, Profession:           |                               | Vill. Karawal Nag | ar, Delhi, |   | hahdara No<br>uency No.: 6 |              | /lustafabad)       |       |                    |       |                   |       |                    |  |
|                 | AAP  | 2016<br>C                     | 65.66             | 20         | А   | 10                         | С            | 6.18               | E     | 11.56              | А     | 5                 | С     | 26.92              |  |
| Jarnail Singh   | Date of Birth: 16th Febr<br>Edu.: Master of Arts, P            |                               | Place: Delhi,     |            | Zone: West,<br>Constituency No.: 27, (Area: Rajouri Garden) |                            |              |                    |       |                    |       |                   |       |                    |  |
| 36              | AAP  | 2016<br>D                     | 52.94             | 41         | А   | 10                         | Е            | 4.54               | Е     | 9.85               | F     | -5                | С     | 25.55              |  |
| Jarnail Singh   | Date of Birth: 15 <sup>th</sup> Marc<br>Edu.: HSC, Profession: |                               |                   | ,          | Zone: W<br>Constitu   |                            | 29, (Area: T | ilak Nagar)        |       |                    |       |                   |       |                    |  |
|                 | AAP  | 2016                          | 57.37             | 31         | А   | 10                         | E            | 3.81               | F     | 9.29               | А     | 5                 | С     | 26.27              |  |
| Kailash Gahlot  | Date of Birth: 22nd July,<br>Edu.: LLM, Profession:            | , 1974, Birth Place<br>Lawyer | : Najafgarh, New  | / Delhi,   | Zone: Najafgarh,<br>Constituency No.: 35, (Area: Najafgarh) |                            |              |                    |       |                    |       |                   |       |                    |  |

|                        | PARTY GRADE  | ODADE                                     | TOTAL                      | DANK              | ATTEN   | DANCE                 |              | . OF<br>RAISED     |       | ITY OF<br>RAISED   |       | RIMINAL           |       | CEIVED<br>RMANCE   |  |
|------------------------|--|---|----------------------------|-------------------|---|-----------------------|--------------|--------------------|-------|--------------------|-------|-------------------|-------|--------------------|--|
| MLA                    | PARTY  | GRADE                                     | SCORE<br>%                 | RANK              | Grade   | Score<br>out of 10    | Grade        | Score<br>out of 10 | Grade | Score<br>out of 27 | Grade | Score<br>out of 5 | Grade | Score<br>out of 40 |  |
|                        | AAP  | 2016                                      | 52.06                      | 46                | А   | 10                    | F            | 2.36               | F     | 6.09               | Α     | 5                 | С     | 25.62              |  |
| Kartar Singh<br>Tanwar | Date of Birth: 12 <sup>th</sup> Dece<br>Edu.: HSC, Diploma in  |   |                            | Employed          | Zone: Sonstitu  | outh,<br>iency No.: 4 | 16, (Area: C | Chhatarpur)        |       |                    |       |                   |       |                    |  |
|                        | AAP  | 2016                                      | 55.22                      | 37                | А   | 10                    | F            | 2.36               | F     | 6.09               | Α     | 5                 | С     | 25.77              |  |
| Madan Lal              | Date of Birth: 7th Augus<br>Edu.: M.A., L.L.B., Prof           |   | e: Kotla Mubaral           | k Pur, New Delhi, | Zone: C<br>Constitu   |                       | 12, (Area: K | ćasturba Na        | gar)  |                    |       |                   |       |                    |  |
|                        | AAP  | 2016                                      | 47.06                      | 53                | Α   | 8                     | F            | 0.72               | F     | 3.47               | А     | 5                 | D     | 23.87              |  |
| Mahinder Yadav         | Date of Birth: 5 <sup>th</sup> May 1<br>Edu.: SSC, Profession: |   |                            | k. MLA            | Zone: W<br>Constitu   | lest,<br>lency No.: 3 | 31, (Area: V | 'ikaspuri)         |       |                    |       |                   |       |                    |  |
|                        | AAP  | 2016                                      | 50.31                      | 50                | Α   | 10                    | E            | 4.90               | E     | 9.93               | F     | -5                | С     | 24.47              |  |
| Manoj Kumar            | Date of Birth: 6th Septe<br>Edu.: SSC, Profession:             | ember,1978, Birth F<br>Politician & Socia | Place: Delhi,<br>Il Worker |                   | Zone: Shahdara South,<br>Constituency No.: 56, (Area: Kondli) |                       |              |                    |       |                    |       |                   |       |                    |  |

| MA                     | DADTV  | ODADE                                      | TOTAL                       | DANK                         | ATTEN               | DANCE                      |              | . OF<br>RAISED     |       | ITY OF<br>RAISED   |       | RIMINAL           |       | CEIVED<br>RMANCE   |
|------------------------|--|--|-----------------------------|------------------------------|---------------------|----------------------------|--------------|--------------------|-------|--------------------|-------|-------------------|-------|--------------------|
| MLA                    | PARTY  | GRADE                                      | SCORE<br>%                  | RANK                         | Grade               | Score<br>out of 10         | Grade        | Score<br>out of 10 | Grade | Score<br>out of 27 | Grade | Score<br>out of 5 | Grade | Score<br>out of 40 |
| CLE                    |  | 2016                                       | 52.65                       | 44                           | Α                   | 10                         | F            | 0                  | F     | 0                  | А     | 5                 | В     | 30.65              |
| Mohd. Ishraque         | Date of Birth: 14th July,<br>Edu.: Primary School,             | , 1961, Birth Place:<br>Profession: Social | : Village Palwara<br>Worker | , Distt. Hapur, U. P.,       |                     | hahdara No<br>ıency No.: 6 |              | Seelampur)         |       |                    |       |                   |       |                    |
|                        |  |  |                             |                              |                     |                            |              |                    |       |                    |       |                   |       |                    |
|                        | AAP  | 2016<br><b>C</b>                           | 69.54                       | 9                            | А                   | 8                          | Α            | 8.18               | D     | 15.26              | Α     | 5                 | С     | 26.10              |
| Mohinder Goyal         | Date of Birth: 6th Nover<br>Edu.: SSC, Profession:             |  |                             | aryana,                      | Zone: R             | ohini,<br>ıency No.: 6     | 6, (Area: Ri | thala)             |       |                    |       |                   |       |                    |
|                        |  |  |                             |                              |                     |                            |              |                    |       |                    |       |                   |       |                    |
|                        | AAP  | 2016                                       | 56.46                       | 33                           | А                   | 10                         | F            | 2.36               | F     | 7.19               | Α     | 5                 | С     | 25.91              |
| Narayan Dutt<br>Sharma | Date of Birth: 15 <sup>th</sup> Dece<br>Edu.: HSC, Profession: |  | Place: Village Ko           | otvan, Distt. Mathura, U.P., | Zone: C<br>Constitu | entral,<br>uency No.: 5    | 53, (Area: E | Badarpur)          |       |                    |       |                   |       |                    |
|                        |  |  |                             |                              |                     |                            |              |                    |       |                    |       |                   |       |                    |
|                        | AAP  | 2016                                       | 57.19                       | 32                           | А                   | 8                          | Е            | 4.90               | Е     | 10.12              | Α     | 5                 | С     | 25.18              |
| Naresh Balyan          | Date of Birth: 22th Nove<br>Edu.: Ninth, Profession            |  | Place: Delhi,               |                              | Zone: W<br>Constitu |                            | 32, (Area: U | Jttam Nagar        | )     |                    |       |                   |       |                    |

|   | DA DTV  | ODADE            | TOTAL      | DANK                 | ATTEN               | DANCE                      |               | . OF<br>RAISED     |       | ITY OF<br>RAISED   |       | RIMINAL           |       | CEIVED<br>RMANCE   |
|---|---|------------------|------------|----------------------|---------------------|----------------------------|---------------|--------------------|-------|--------------------|-------|-------------------|-------|--------------------|
| MLA   | PARTY   | GRADE            | SCORE<br>% | RANK                 | Grade               | Score<br>out of 10         | Grade         | Score<br>out of 10 | Grade | Score<br>out of 27 | Grade | Score<br>out of 5 | Grade | Score<br>out of 40 |
| THE BEAUTY OF THE PARTY OF THE | AAP   | 2016             | 53.97      | 38                   | Α                   | 10                         | F             | 2.36               | F     | 7.89               | A     | 5                 | С     | 25.73              |
| Naresh Yadav  | Date of Birth: 5th Febru<br>Edu.: B.Com., L.L.B, F  |                  |            | New Delhi,           | Zone: Sonstitu      | outh,<br>iency No.: 4      | 15, (Area: N  | /lehrauli)         |       |                    |       |                   |       |                    |
|   | AAP   | 2016<br><b>B</b> | 71.30      | 3                    | А                   | 10                         | В             | 7.27               | E     | 13.26              | А     | 5                 | С     | 27.77              |
| Nitin Tyagi   | Date of Birth: 16th June<br>Edu.: Post Graduate D   |                  |            | Profession: Business |                     | hahdara So<br>ıency No.: 5 |               | .axmi Nagar        | )     |                    |       |                   |       |                    |
| COMM  |   | 2016<br><b>B</b> | 70.75      | 4                    | С                   | 6                          | Α             | 9.81               | С     | 17.25              | Α     | 5                 | С     | 25.69              |
| Om Prakash<br>Sharma  | Age: 62,<br>Edu.: Graduate, Profes                  | ssion: Business  |            |                      |                     | hahdara So<br>ıency No.: 5 |               | /ishwas Nag        | ar)   |                    |       |                   |       |                    |
|   | AAP   | 2016<br><b>C</b> | 69.70      | 8                    | А                   | 10                         | В             | 7.27               | D     | 13.65              | А     | 5                 | С     | 25.78              |
| Pankaj Kant<br>Singhal  | Date of Birth: 4th May,<br>Edu.: M.A. Political Sci |                  |            | radesh,              | Zone: C<br>Constitu | ivil Line,<br>iency No.: 3 | 3, (Area: Tiı | marpur)            |       |                    |       |                   |       |                    |

|                       | DA DEV   | 00105            | TOTAL              | DANK             | ATTEN  | DANCE                 |              | . OF<br>RAISED     |       | ITY OF             |       | RIMINAL           |       | CEIVED<br>RMANCE   |  |  |
|-----------------------|--|------------------|--------------------|------------------|--|-----------------------|--------------|--------------------|-------|--------------------|-------|-------------------|-------|--------------------|--|--|
| MLA                   | PARTY  | GRADE            | SCORE<br>%         | RANK             | Grade  | Score<br>out of 10    | Grade        | Score<br>out of 10 | Grade | Score<br>out of 27 | Grade | Score<br>out of 5 | Grade | Score<br>out of 40 |  |  |
|                       | AAP  | 2016             | 51.71              | 47               | Α  | 8                     | F            | 2.36               | F     | 8.79               | F     | 0                 | В     | 29.56              |  |  |
| Parmila Tokas         | Date of Birth: 4 <sup>th</sup> June,<br>Edu.: HSC, Profession: |                  | Delhi,             |                  | Zone: S<br>Constitu  | outh,<br>iency No.: 4 | 14, (Area: F | R K Puram)         |       |                    |       |                   |       |                    |  |  |
|                       |  |                  |                    |                  |  |                       |              |                    |       |                    |       |                   |       |                    |  |  |
|                       | AAP  | 2016<br>D        | 52.39              | 45               | Α  | 8                     | F            | 3.45               | F     | 8.91               | F     | -2                | С     | 27.03              |  |  |
| Pawan Kumar<br>Sharma | Date of Birth: 30th Marc<br>Edu.: HSC, Profession:             |                  | ce: Bass, Distt. H | Hissar, Haryana, | Zone: Civil Line,<br>Constituency No.: 4, (Area: Adarsh Nagar) |                       |              |                    |       |                    |       |                   |       |                    |  |  |
|                       |  |                  |                    |                  |  |                       |              |                    |       |                    |       |                   |       |                    |  |  |
|                       | AAP  | 2016             | 43.04              | 56               | А  | 10                    | F            | 0                  | F     | 0                  | С     | 3                 | С     | 27.04              |  |  |
| Prakash               | Date of Birth: 1st April 1<br>Edu.: M.Com, Profession          |                  |                    |                  | Zone: S<br>Constitu  | outh,<br>iency No.: 4 | 17, (Area: D | Deoli (SC))        |       |                    |       |                   |       |                    |  |  |
|                       |  |                  |                    |                  |  |                       |              |                    |       |                    |       |                   |       |                    |  |  |
|                       | AAP  | 2016<br><b>C</b> | 66.18              | 17               | Α  | 10                    | Е            | 4.90               | Е     | 10.25              | Α     | 5                 | В     | 29.02              |  |  |
| Praveen Kumar         | Date of Birth: 21st Dece<br>Edu.: MBA, Profession              |                  | Place: Bhopal,     |                  | Zone: Central,<br>Constituency No.: 41, (Area: Jangpura)       |                       |              |                    |       |                    |       |                   |       |                    |  |  |

|  | TOTAL PARTY GRADE SCORE RANK                                   |                  |                   | DANK.    | ATTEN               | DANCE                      |              | . OF<br>RAISED     |       | ITY OF             |       |                   |       |                    |
|--|--|------------------|-------------------|----------|---------------------|----------------------------|--------------|--------------------|-------|--------------------|-------|-------------------|-------|--------------------|
| MLA  | PARTY  | GRADE            | SCORE<br>%        | HANK     | Grade               | Score<br>out of 10         | Grade        | Score<br>out of 10 | Grade | Score<br>out of 27 | Grade | Score<br>out of 5 | Grade | Score<br>out of 40 |
| and the state of t | AAP  | 2016             | 41.96             | 57       | С                   | 6                          | F            | 0                  | F     | 0                  | F     | 0                 | С     | 27.96              |
| Raghuvinder<br>Shokeen   | Date of Birth: 18th Dece<br>Edu.: B.Sc. Engineering            |                  | Place: Delhi,     |          | Zone: R<br>Constitu |                            | I1, (Area: N | langloi Jat)       |       |                    |       |                   |       |                    |
|  |  |                  |                   |          |                     |                            |              |                    |       |                    |       |                   |       |                    |
|  | AAP  | 2016<br>B        | 70.47             | 5        | Α                   | 10                         | Α            | 9.45               | D     | 15.75              | Α     | 5                 | D     | 22.27              |
| Rajendra Pal<br>Gautam   | Date of Birth: 26th April<br>Edu.: B.A., L.L.B., Profe         |                  | e: Ghonda, Delhi, |          |                     | hahdara No<br>uency No.: 6 |              | Seemapuri)         |       |                    |       |                   |       |                    |
|  | AAP  | 2016<br><b>C</b> | 65.86             | 18       | А                   | 10                         | С            | 6.90               | Ε     | 13.00              | А     | 5                 | D     | 22.96              |
| Rajesh Gupta   | Date of Birth: 2 <sup>nd</sup> Novel<br>Edu.: HSC, Profession: |                  | Place: Delhi,     |          | Zone: C<br>Constitu | ivil Line,<br>uency No.: 1 | 17, (Area: V | Vazirpur)          |       |                    |       |                   |       |                    |
| दमी मुक  |  | 2016<br><b>C</b> | 64.48             | 21       | А                   | 10                         | С            | 6.36               | E     | 12.49              | А     | 5                 | С     | 27.63              |
| Rajesh Rishi   | Date of Birth: 18th Octo<br>Edu.: B.Sc., Profession            |                  | ace: Jalandhar (  | Punjab), | Zone: W<br>Constitu | lest,<br>uency No.: 3      | 30, (Area: J | anakpuri)          |       |                    |       |                   |       |                    |

|                | MLA PARTY GRADE SCORE RANK                                       |   |                         | DANK | ATTEN               | DANCE                      |               | . OF<br>RAISED     |       | ITY OF<br>RAISED   |       |                   |       |                    |
|----------------|--|---|-------------------------|------|---------------------|----------------------------|---------------|--------------------|-------|--------------------|-------|-------------------|-------|--------------------|
| MLA            | PARTY  | GRADE                                     | %                       | KANK | Grade               | Score<br>out of 10         | Grade         | Score<br>out of 10 | Grade | Score<br>out of 27 | Grade | Score<br>out of 5 | Grade | Score<br>out of 40 |
|                | AAP  | 2016                                      | 57.59                   | 30   | А                   | 10                         | Е             | 3.81               | F     | 9.14               | А     | 5                 | D     | 23.64              |
| Raju Dhingan   | Date of Birth: 25 <sup>th</sup> July,<br>Edu.: Ninth, Profession |   |                         |      |                     | hahdara So<br>lency No.: { |               | rilokpuri)         |       |                    |       |                   |       |                    |
|                | AAP  | 2016                                      | 47.04                   | 54   | Α                   | 10                         | F             | 2.36               | F     | 7.69               | F     | -2                | С     | 25.00              |
| Rakhi Birla    | Date of Birth: 10 <sup>th</sup> June<br>Edu.: M.A., Profession   |   | : Delhi,                |      | Zone: R<br>Constitu | · /                        | 12, (Area: N  | /langol Puri       | (SC)) |                    |       |                   |       |                    |
|                | AAP  | 2016                                      | 48.68                   | 51   | А                   | 10                         | F             | 0.72               | F     | 5.22               | F     | 0                 | С     | 24.73              |
| Rituraj Govind | Date of Birth: 13th Augu<br>Edu.: Advance Diploma                |   |                         |      | Zone: R<br>Constitu | ohini,<br>ıency No.: 9     | ), (Area: Kii | rari)              |       |                    |       |                   |       |                    |
|                | AAP  | 2016<br><b>B</b>                          | 72.86                   | 1    | А                   | 10                         | Α             | 8.36               | С     | 16.56              | А     | 5                 | С     | 24.93              |
| S. K. Bagga    | Date of Birth: 7th Febua<br>Edu.: M. Com., L.L.B, I              | ary, 1954, Birth Pla<br>Profession: Advoc | ce: Kashi Pur (U<br>ate | P),  |                     | hahdara So<br>uency No.: 6 |               | Krishna Nag        | ar)   |                    |       |                   |       |                    |

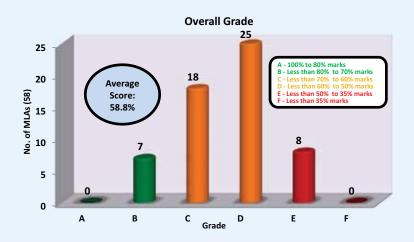
|                      | DADTV   | TOTAL PARTY GRADE SCORE RANK           |              |      | ATTEN               | DANCE                      |              | . OF<br>RAISED     |       | ITY OF             |       |                   |       |                    |
|----------------------|---|--|--------------|------|---------------------|----------------------------|--------------|--------------------|-------|--------------------|-------|-------------------|-------|--------------------|
| MLA                  | PARTY   | GRADE                                  | SCORE<br>%   | HANK | Grade               | Score<br>out of 10         | Grade        | Score<br>out of 10 | Grade | Score<br>out of 27 | Grade | Score<br>out of 5 | Grade | Score<br>out of 40 |
|                      | AAP   | 2016                                   | 40.29        | 58   | Α                   | 10                         | F            | 1.45               | F     | 6.96               | F     | -5                | D     | 23.89              |
| Sahi Ram             | Date of Birth: 10 <sup>th</sup> Octo<br>Edu.: Eleventh, Profess |  |              |      | Zone: C<br>Constitu | entral,<br>iency No.: 5    | 52, (Area: T | uglakabad)         |       |                    |       |                   |       |                    |
|                      |   |  |              |      |                     |                            |              |                    |       |                    |       |                   |       |                    |
|                      | AAP   | 2016                                   | 58.79        | 28   | Α                   | 8                          | D            | 5.63               | Е     | 11.43              | F     | 0                 | С     | 25.72              |
| Sanjeev Jha          | Date of Birth: 1st May 1<br>Edu.: B.A. (Hon), Profe             |  |              | r),  | Zone: C<br>Constitu | ivil Line,<br>ıency No.: 2 | 2, (Area: Bı | urari)             |       |                    |       |                   |       |                    |
|                      |   |  |              |      |                     |                            |              |                    |       |                    |       |                   |       |                    |
| मुझे चारि            | AAP   | 2016<br>C                              | 60.74        | 25   | Α                   | 8                          | Е            | 4.90               | Е     | 9.75               | Α     | 5                 | В     | 28.09              |
| Sarita Singh         | Date of Birth: 20th Marc<br>Edu.: M.A. (Sociology),             |  |              |      |                     | hahdara No<br>ıency No.: 6 |              | Rohtas Naga        | ar)   |                    |       |                   |       |                    |
|                      |   |  |              | i    |                     |                            |              |                    |       |                    |       |                   |       |                    |
|                      | AAP   | 2016                                   | 52.80        | 42   | A                   | 10                         | F            | 1.81               | F     | 5.69               | Α     | 5                 | С     | 27.30              |
| Saurabh<br>Bharadwaj | Age: Not given, Edu.: E<br>Profession: Software E               | B. Tech Computer<br>ingineer (Ex. MLA) | Sc., L.L.B., |      | Zone: S<br>Constitu |                            | 50, (Area: 0 | Greater Kail       | ash)  |                    |       |                   |       |                    |

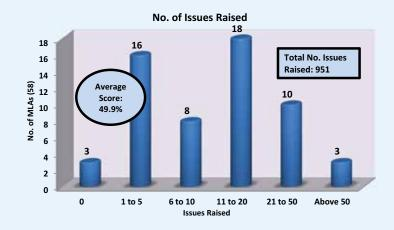
|                  | DA DEL   | 00105            | TOTAL              | DANK   | ATTEN   | DANCE                      |              | O. OF<br>RAISED    |       | ITY OF             | LEAST CRIMINAL PERCEIVED RECORD PERFORMANCE |                   |       |                    |
|------------------|--|------------------|--------------------|--------|---|----------------------------|--------------|--------------------|-------|--------------------|---|-------------------|-------|--------------------|
| MLA              | PARTY  | GRADE            | SCORE<br>%         | RANK   | Grade   | Score<br>out of 10         | Grade        | Score<br>out of 10 | Grade | Score<br>out of 27 | Grade                                       | Score<br>out of 5 | Grade | Score<br>out of 40 |
|                  | AAP  | 2016             | 55.62              | 34     | Α   | 10                         | F            | 0.72               | F     | 7.47               | Α   | 5                 | С     | 26.43              |
| Sharad Kumar     | Date of Birth: 29 <sup>th</sup> June<br>Edu.: SSC, Profession: |                  | e: Village Bakoli, | Delhi, | Zone: N<br>Constitu   | arela,<br>uency No.: 1     | 1, (Area: Na | arela)             |       |                    |   |                   |       |                    |
|                  | AAP  | 2016<br><b>D</b> | 59.42              | 26     | Α   | 10                         | Е            | 4.36               | Е     | 9.57               | А   | 5                 | С     | 24.48              |
| Shiv Charan Goel | Date of Birth: 6th Febru<br>Edu.: HSC, Profession              |                  | ace: Delhi,        |        |   | arol Bagh,<br>uency No.: 2 | 25, (Area: N | Иoti Nagar)        |       |                    |   |                   |       |                    |
|                  | AAP  | 2016<br><b>C</b> | 61.70              | 24     | А   | 10                         | С            | 6.00               | E     | 11.56              | А   | 5                 | D     | 22.13              |
| Shri Dutt Sharma | Date of Birth: 1st July, 1<br>Edu.: HSC, Profession            |                  | Delhi,             |        |   | hahdara No<br>uency No.: 6 |              | Ghonda)            |       |                    |   |                   |       |                    |
| POPU             |  | 2016             | 52.70              | 43     | Α   | 10                         | F            | 3.45               | E     | 9.66               | F   | -5                | С     | 27.59              |
| Som Dutt         | Date of Birthy 17th Fahryany 1077 Birth Diago, Dalhi           |                  |                    |        | Zone: Sadar Paharganj,<br>Constituency No.: 19, (Area: Sadar Bazar) |                            |              |                    |       |                    |   |                   |       |                    |

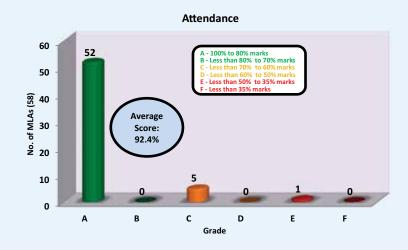
|                        | MLA PARTY GRADE SCORE RANK                                     |                     |                  | DANK       | ATTEN               | DANCE                      |              | . OF<br>RAISED     |       | ITY OF<br>RAISED   | LEAST CRIMINAL PERCEIVED PERFORMANCE |                   |       |                    |
|------------------------|--|---------------------|------------------|------------|---------------------|----------------------------|--------------|--------------------|-------|--------------------|--------------------------------------|-------------------|-------|--------------------|
| MLA                    | PARTY  | GRADE               | SCORE<br>%       | RANK       | Grade               | Score<br>out of 10         | Grade        | Score<br>out of 10 | Grade | Score<br>out of 27 | Grade                                | Score<br>out of 5 | Grade | Score<br>out of 40 |
|                        | AAP  | 2016                | 55.57            | 35         | Α                   | 10                         | А            | 8.72               | D     | 15.06              | F                                    | -7                | С     | 25.80              |
| Somnath Bharti         | Age: 41,<br>Edu.: M.Sc. (Maths), P                             | Profession: Advocat | te               |            | Zone: S<br>Constitu |                            | 13, (Area: N | Лаlviya Naga       | ar)   |                    |                                      |                   |       |                    |
|                        | AAP  | 2016                | 47.22            | 52         | А                   | 8                          | F            | 1.45               | F     | 6.96               | F                                    | 0                 | D     | 22.82              |
| Sukhvir Singh          | Date of Birth: 1st July 1<br>Edu.: M.A. (Eco), Profe           |                     |                  | na, Delhi, | Zone: N<br>Constitu | arela,<br>iency No.: 8     | B, (Area: M  | undka)             |       |                    |                                      |                   |       |                    |
|                        | AAP  | 2016<br><b>C</b>    | 68.08            | 11         | Α                   | 10                         | А            | 8.54               | С     | 16.44              | F                                    | 0                 | С     | 25.10              |
| Ved Parkash            | Date of Birth: 22 <sup>nd</sup> May<br>Edu.: B.A., Profession: |                     | : Bawana, Delhi, |            | Zone: R<br>Constitu |                            | 7, (Area: Ba | awana (SC))        |       |                    |                                      |                   |       |                    |
|                        | AAP  | 2016<br><b>C</b>    | 65.79            | 19         | А                   | 10                         | В            | 7.81               | D     | 14.54              | А                                    | 5                 | С     | 25.44              |
| Vijender Garg<br>Vijay | Date of Birth: 3rd March<br>Edu.: B. Com., Profess             |                     |                  |            | Zone: K<br>Constitu | arol Bagh,<br>iency No.: 3 | 39, (Area: F | Rajinder Nag       | ıar)  |                    |                                      |                   |       |                    |

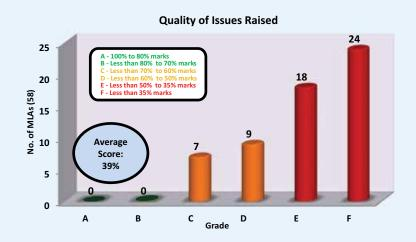
| MLA            | PARTY  | GRADE     | TOTAL<br>SCORE | RANK | ATTEN               | IDANCE                  |              | . OF<br>RAISED  |       | ITY OF<br>RAISED   |       | RIMINAL<br>ORD |       | CEIVED<br>RMANCE   |
|----------------|--|-----------|----------------|------|---------------------|-------------------------|--------------|-----------------|-------|--------------------|-------|----------------|-------|--------------------|
| IVILA          | FANTI  | GNADL     | %              | DANK | Grade               | Score out of 10         | Grade        | Score out of 10 | Grade | Score<br>out of 27 | Grade | Score out of 5 | Grade | Score<br>out of 40 |
|                | IR<br>MITTED   |           |                |      |                     |                         |              |                 |       |                    |       |                |       |                    |
|                | BJP  | 2016<br>D | 55.51          | 36   | С                   | 6                       | Α            | 9.79            | С     | 17.24              | F     | -5             | С     | 24.49              |
| Vijender Kumar | Date of Birth: 14th Aug<br>Edu.: M. Com, Profess               |           | ace: Delhi,    |      | Zone: R<br>Constitu | tohini,<br>uency No.: 1 | 13, (Area: F | Rohini)         |       |                    |       |                |       |                    |
|                |  |           |                |      |                     |                         |              |                 |       |                    |       |                |       |                    |
|                | AAP  | 5016<br>C | 67.52          | 12   | Α                   | 10                      | С            | 6.90            | Е     | 12.63              | Α     | 5              | С     | 26.00              |
| Vishesh Ravi   | Date of Birth: 19 <sup>th</sup> May<br>Edu.: B.A. (Prog.), Pro |           |                |      |                     | adar Paharquency No.: 2 |              | (arol Bagh)     |       |                    |       |                |       |                    |

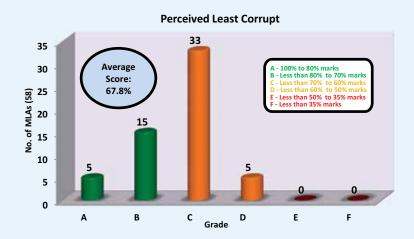
# **KEY ANALYSIS**





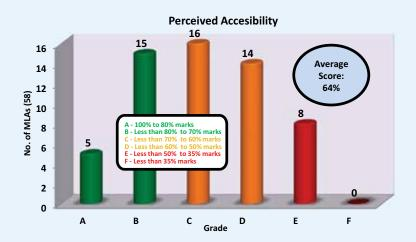


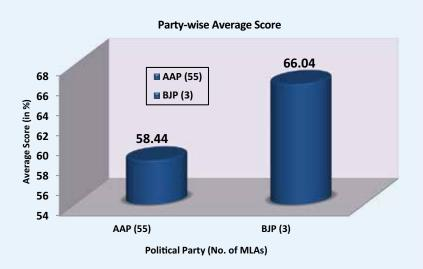


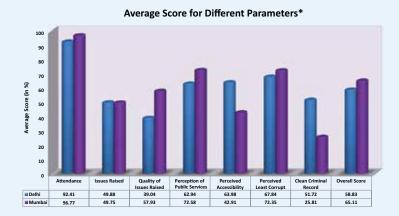




(\*) Includes 4 MLAs had FIRs before elections as declared in their affidavit.







(\*) Score of Praja's Delhi (2016) and Mumbai (2016) report card have been compared.

# TOP 5 MLAs IN OVERALL

| Zone           | Assembly<br>Constituency No. | Political<br>Party | MLAs Name           | Score<br>(out of 100) | Overall<br>Rank |
|----------------|------------------------------|--------------------|---------------------|-----------------------|-----------------|
| Shahdara South | 60                           | AAP                | S. K. Bagga         | 72.86                 | 1               |
| Shahdara North | 69                           | BJP                | Jagdish Pradhan     | 71.87                 | 2               |
| Shahdara South | 58                           | AAP                | Nitin Tyagi         | 71.30                 | 3               |
| Shahdara South | 59                           | BJP                | Om Prakash Sharma   | 70.75                 | 4               |
| Shahdara North | 63                           | AAP                | Rajendra Pal Gautam | 70.47                 | 5               |

# **BOTTOM 5 MLAs IN OVERALL**

| Zone       | Assembly<br>Constituency No. | Political<br>Party | MLAs Name              | Score<br>(out of 100) | Overall<br>Rank |
|------------|------------------------------|--------------------|------------------------|-----------------------|-----------------|
| Central    | 52                           | AAP                | Sahi Ram               | 40.29                 | 58              |
| Rohini     | 11                           | AAP                | Raghuvinder Shokeen    | 41.96                 | 57              |
| South      | 47                           | AAP                | Prakash                | 43.04                 | 56              |
| Civil Line | 18                           | AAP                | Akhilesh Pati Tripathi | 43.47                 | 55              |
| Rohini     | 12                           | AAP                | Rakhi Birla            | 47.04                 | 54              |

# **BOTTOM 6 MLAs IN ATTENDANCE**

| Zone           | Assembly<br>Constituency No. | Political<br>Party | MLAs Name              | Score<br>(out of 10) | Overall<br>Rank |
|----------------|------------------------------|--------------------|------------------------|----------------------|-----------------|
| West           | 28                           | AAP                | Jagdeep Singh          | 4                    | 40              |
| Rohini         | 11                           | AAP                | Raghuvinder Shokeen    | 6                    | 57              |
| Civil Line     | 18                           | AAP                | Akhilesh Pati Tripathi | 6                    | 55              |
| Central        | 54                           | AAP                | Amanatullah Khan       | 6                    | 49              |
| Shahdara South | 59                           | BJP                | Om Prakash Sharma      | 6                    | 4               |
| Rohini         | 13                           | BJP                | Vijender Kumar         | 6                    | 36              |

# **TOP 5 MLAs IN QUALITY ISSUES RAISED**

| Zone           | Assembly<br>Constituency No. | Political<br>Party | MLAs Name         | Score<br>(out of 27) | Overall<br>Rank |
|----------------|------------------------------|--------------------|-------------------|----------------------|-----------------|
| Shahdara North | 69                           | BJP                | Jagdish Pradhan   | 17.71                | 2               |
| Shahdara South | 59                           | BJP                | Om Prakash Sharma | 17.25                | 4               |
| Rohini         | 13                           | BJP                | Vijender Kumar    | 17.24                | 36              |
| Civil Line     | 20                           | AAP                | Alka Lamba        | 16.74                | 10              |
| Shahdara South | 60                           | AAP                | S. K. Bagga       | 16.56                | 1               |

# **TOP 5 MLAs IN ACCESIBILITY**

| Zone            | Assembly<br>Constituency No. | Political<br>Party | MLAs Name      | Score<br>(out of 6) | Overall<br>Rank |
|-----------------|------------------------------|--------------------|----------------|---------------------|-----------------|
| South           | 47                           | AAP                | Prakash        | 5.07                | 56              |
| Sadar Paharganj | 19                           | AAP                | Som Dutt       | 5.01                | 43              |
| West            | 28                           | AAP                | Jagdeep Singh  | 4.85                | 40              |
| Najafgarh       | 35                           | AAP                | Kailash Gahlot | 4.84                | 31              |
| South           | 48                           | AAP                | Ajay Dutt      | 4.81                | 13              |

# TOP 5 MLAs IN PERCEIVED LEAST CORRUPT

| Zone           | Assembly<br>Constituency No. | Political<br>Party | MLAs Name      | Score<br>(out of 10) | Overall<br>Rank |
|----------------|------------------------------|--------------------|----------------|----------------------|-----------------|
| Najafgarh      | 33                           | AAP                | Adarsh Shastri | 8.73                 | 14              |
| West           | 30                           | AAP                | Rajesh Rishi   | 8.70                 | 21              |
| Shahdara North | 65                           | AAP                | Mohd. Ishraque | 8.48                 | 44              |
| Shahdara North | 64                           | AAP                | Sarita Singh   | 8.14                 | 25              |
| Central        | 41                           | AAP                | Praveen Kumar  | 8.05                 | 17              |

# **BOTTOM 5 MLAs IN QUALITY ISSUES RAISED**

| Zone           | Assembly Constituency No. | Political<br>Party | MLAs Name           | Score<br>(out of 27) | Overall<br>Rank |
|----------------|---------------------------|--------------------|---------------------|----------------------|-----------------|
| Rohini         | 11                        | AAP                | Raghuvinder Shokeen | 0.00                 | 57              |
| South          | 47                        | AAP                | Prakash             | 0.00                 | 56              |
| Shahdara North | 65                        | AAP                | Mohd. Ishraque      | 0.00                 | 44              |
| West           | 31                        | AAP                | Mahinder Yadav      | 3.47                 | 53              |
| Rohini         | 9                         | AAP                | Rituraj Govind      | 5.22                 | 51              |

# **BOTTOM 5 MLAs IN ACCESIBILITY**

| Zone           | Assembly<br>Constituency No. | Political<br>Party | MLAs Name           | Score<br>(out of 6) | Overall<br>Rank |
|----------------|------------------------------|--------------------|---------------------|---------------------|-----------------|
| Shahdara North | 63                           | AAP                | Rajendra Pal Gautam | 2.19                | 5               |
| Shahdara South | 55                           | AAP                | Raju Dhingan        | 2.35                | 30              |
| Shahdara North | 69                           | BJP                | Jagdish Pradhan     | 2.52                | 2               |
| Central        | 52                           | AAP                | Sahi Ram            | 2.62                | 58              |
| Karol Bagh     | 24                           | AAP                | Hazari Lal Chauhan  | 2.65                | 48              |

# BOTTOM 5 MLAs IN PERCEIVED LEAST CORRUPT

| Zone           | Assembly Constituency No. | Political<br>Party | MLAs Name           | Score<br>(out of 10) | Overall<br>Rank |
|----------------|---------------------------|--------------------|---------------------|----------------------|-----------------|
| Rohini         | 13                        | BJP                | Vijender Kumar      | 5.26                 | 36              |
| Civil Line     | 2                         | AAP                | Sanjeev Jha         | 5.57                 | 28              |
| South          | 46                        | AAP                | Kartar Singh Tanwar | 5.89                 | 46              |
| Shahdara South | 59                        | BJP                | Om Prakash Sharma   | 5.96                 | 4               |
| Civil Line     | 17                        | AAP                | Rajesh Gupta        | 5.99                 | 18              |

# TOP 5 MLAs IN ISSUES RAISED

| Zone           | Assembly<br>Constituency No. | Political<br>Party | MLAs Name           | Score<br>(out of 10) | Overall<br>Rank |
|----------------|------------------------------|--------------------|---------------------|----------------------|-----------------|
| Shahdara North | 69                           | BJP                | Jagdish Pradhan     | 10.00                | 2               |
| Shahdara South | 59                           | BJP                | Om Prakash Sharma   | 9.81                 | 4               |
| Rohini         | 13                           | BJP                | Vijender Kumar      | 9.79                 | 36              |
| Civil Line     | 20                           | AAP                | Alka Lamba          | 9.63                 | 10              |
| Shahdara North | 63                           | AAP                | Rajendra Pal Gautam | 9.45                 | 5               |

# BOTTOM MLAs IN ISSUES RAISED (0 TO 5 ISSUES RAISED)

| Zone              | Assembly Constituency No. | Political<br>Party | Name of the MLA     | No. of Issues<br>Raised | Rank |
|-------------------|---------------------------|--------------------|---------------------|-------------------------|------|
| Rohini            | 11                        | AAP                | Raghuvinder Shokeen | 0                       | 57   |
| South             | 47                        | AAP                | Prakash             | 0                       | 56   |
| Shahdara<br>North | 65                        | AAP                | Mohd. Ishraque      | 0                       | 44   |
| South             | 49                        | AAP                | Dinesh Mohaniya     | 1                       | 39   |
| Narela            | 1                         | AAP                | Sharad Kumar        | 2                       | 34   |
| Rohini            | 9                         | AAP                | Rituraj Govind      | 2                       | 51   |
| Civil Line        | 24                        | AAP                | Hazari Lal Chauhan  | 2                       | 48   |
| West              | 31                        | AAP                | Mahinder Yadav      | 2                       | 53   |
| Narela            | 8                         | AAP                | Sukhvir Singh       | 3                       | 52   |
| South             | 52                        | AAP                | Sahi Ram            | 3                       | 58   |
| Civil Line        | 5                         | AAP                | Ajesh Yadav         | 4                       | 27   |
| South             | 50                        | AAP                | Saurabh Bharadwaj   | 4                       | 42   |
| South             | 54                        | AAP                | Amanatullah Khan    | 4                       | 49   |
| Rohini            | 12                        | AAP                | Rakhi Birla         | 5                       | 54   |
| Najafgarh         | 42                        | AAP                | Madan Lal           | 5                       | 37   |
| Karol Bagh        | 44                        | AAP                | Parmila Tokas       | 5                       | 47   |
| Central           | 45                        | AAP                | Naresh Yadav        | 5                       | 38   |
| Central           | 46                        | AAP                | Kartar Singh Tanwar | 5                       | 46   |
| Central           | 53                        | AAP                | Narayan Dutt Sharma | 5                       | 33   |

# THE METHODOLOGY

#### 1. The Matrix - Scale of Ranking

The Matrix for measuring the functioning of the MLAs has been designed by Praja with inputs from reputed people with sectoral knowledge in governance, political science, market research, media.

In order to design the research and get the desired output, it was important to answer the following two questions:

- a. On what parameters should the performance of MLAs be evaluated?
- b. How should the research be designed in order to represent areas of each MLA and meet the right people?

For the first question; The Indian Democracy functions on rules and strictures laid down in The Constitution of India adopted on 26<sup>th</sup> November, 1949. The Constitution has been amended on numerous occasions and various acts have been passed and adopted by subsequent assemblies to strengthen the functioning of centre, state and local self government institutions. All these acts/legislations with their base in the Constitution give our elected representatives needed powers for functioning; have built the needed checks and balances; and serve as the source of the terms of reference for the elected representatives on all aspects of their conduct as the people's representatives. Hence the first parameter for evaluating the performance of MLAs is based solely in the mechanisms and instruments and duties and responsibilities as led in The Constitution of India.

However; The Constitution itself derives its power from the free will of its citizens as also the document itself states that it has been adopted, enacted and given to themselves by the people. Hence the perceptions of the people who are represented by the elected representatives are the other important, necessary parameter for evaluating the performance of the elected representatives (the MLAs). Thus, to answer the second question it is necessary to study people's perceptions of the MLAs performance, in their respective constituencies.

The next few pages will elaborate the study design and details of the study conducted to judge the performance of MLAs in Delhi; but before we get into details, it is important to understand the sources of data and its broad usage in the ranking matrix.

The following information was required to judge the performance of each MLA in the city:

- Some of the tangible parameters like an elected MLAs attendance in the assembly, the number of issues raised she/he has raised in the house, importance of those issues raised, and utilisation of funds allotted to her/him.
- 2. Some parameters on her/his background such as educational qualification, income tax records & criminal record (if any).
- 3. Some soft parameters like the perception/impression of the people in her/his constituency, awareness about them, satisfaction with their work and improvement in the quality of life because of the MLA.

Once the areas of evaluation were finalised, it was important to decide upon the methodology which would best provide the required information. Information mentioned in points 1 & 2 above was gathered from RTI & by means of secondary research. MLA Scores have been derived out of maximum 100 marks with 60% weightage given to tangible facts about the MLA. For the Information on the 3<sup>rd</sup> point a primary survey was conducted amongst the citizens in each constituency to evaluate the perceived performance of the MLA. 40% weightage was given to perceived performance of MLAs in the minds of common man.

The data used for points 1 and 2 has been collected from government sources:

- Election Commission of India's Website.
- b. Under Right to Information Act from Vidhan Bhavan.
- c. Delhi Government Website.
- d. Under Right to Information Act from Delhi Police.

People's perception as per point 3 has been mapped through an opinion poll of 29,950 people across the city of Delhi by Hansa Market Research conducted through a structured questionnaire.

It is very important to understand here that the matrix is objectively designed and provides no importance to the political party of the representative or to any personal/political ideology.

Criminalisation of politics in the country has been growing since independence and is a phenomenon which if not checked now can destroy the democratic foundations of our nation. Hence personal criminal record related parameters pertaining to the elected representative are taken into consideration such as: their FIR cases registered against them as stated in the election affidavit; new FIR cases registered against them after being elected in the current term; and important pending charge sheets.

|            |   |     | Scale of Ranking   |
|------------|---|-----|--|
| Sr.<br>No. | Indicator   | Max | Comments   |
| 1          | Present   |     |  |
| Α          | Sessions Attended (*)   | 10  | Based on percentage of attendance. 1) 100% to 91%-10; 2) 90% to 76% - 8; 3) 75% to 61% -6; 4) 60% to 51% - 4; and 5) below 50% - 0.  |
| В          | Number of issues raised   | 10  | Against Group Percentage Rank.  16 being the top most percentile and so on to the lowest.  |
| С          | Importance of issues<br>raised (Quality of issues<br>raised)                          | 27  | Weightages are given to issues raised through the questions depending on whether they belong to the State List, Central List, are in the domain of Municipal Authority or are in the shared domain of State/ Centre / Municipal. The scale is given in the separate table below. In the aggregate scale (out of 100) the following weightage is given: Centre gets 3; State gets 13; Municipal Corporation Delhi gets 4 and Centre / State / Municipal Corporation Delhi gets 7. |
| D          | Total Local Area<br>Development Funds<br>Utilised during (Apr. 2015<br>to March 2016) | 5   | Calculation for the current financial year is done for the sanctioned fund of Rs. 4 crore approved till March 2016. (1) 100% (or more) to 91%-5; (2) 90% to 76% -4; (3) 75% to 61% - 3; (4) 60% to 51% - 2; and (5) below 50% - 0.   |
|            | Total   | 52  |  |
| 2          | Past  |     |  |
| Α          | Education Qualification   | 1   | A minimum of 10th Pass - 1; if not - 0   |
| В          | Income Tax  | 2   | <ul><li>(1) Possessing PAN Card - 1</li><li>(2) Disclosing Income in Affidavit - 1</li></ul>   |
| С          | Criminal Record   | 5   | If the candidate has zero cases registered against her/him, then 5; else as below:  (1) Criminal Cases Registered containing the following charges: Murder, Rape, Molestation, Riot, Extortion - 0  (2) Other criminal cases than the above mentioned - 3  |
|            | Total   | 8   |  |

| Sr. No.  Perception  Based on a opinion poll of 29,950 people spread across different constituencies in the city of Delhi  A Perception of Public Services  B Awareness & Accessibility  C Corruption Index  10 Score on Awareness amongst people about their representative, their political party and ease of access to the representative  C Corruption Index  10 Score on perceived personal corruption of the representative  D Broad Measures  4 Score on overall satisfaction and improvement in quality of life  Total  40  Negative marking for new criminal cases registered during the year  Negative marking for Charge sheet  Negative marking for no annual pro-active disclosures by the elected representatives of Assets and Liabilities and Criminal record  Total Assets and Liabilities and Criminal record  Based on a opinion poll of 29,950 people spread across different constituencies in the city of Delhi  Based on a opinion poll of 29,950 people spread across different constituencies in the city of Delhi  Based on a opinion poll of 29,950 people spread across different constituencies in the city of Delhi  Score on Public Services  Score on Awareness amongst people about their representative  C Score on Awareness amongst people about their representative  For an wareness amongst people about their representative of Assets and Liabilities and Criminal record |   |   |     | Scale of Ranking  |
|--|---|---|-----|---|
| different constituencies in the city of Delhi  A Perception of Public Services  B Awareness & Accessibility  6 Score on Awareness amongst people about their representative, their political party and ease of access to the representative  C Corruption Index  10 Score on perceived personal corruption of the representative  D Broad Measures  4 Score on overall satisfaction and improvement in quality of life  Total  40  4 Negative marking for new criminal cases registered during the year  5 Negative marking for Charge sheet  6 Negative marking for no annual pro-active disclosures by the elected representatives of Assets and Liabilities and Criminal  | _ | Indicator   | Max | Comments  |
| Services  B Awareness & Accessibility 6 Score on Awareness amongst people about their representative, their political party and ease of access to the representative  C Corruption Index 10 Score on perceived personal corruption of the representative  D Broad Measures 4 Score on overall satisfaction and improvement in quality of life  Total 40  4 Negative marking for new criminal cases registered during the year  5 Negative marking for Charge sheet  6 Negative marking for no annual pro-active disclosures by the elected representatives of Assets and Liabilities and Criminal  - Score on overall satisfaction and improvement in quality of life  For any new FIR registered during the year.  - For any Charge sheet in a criminal case.  This can be done on own website, newspaper, Praja Website or any other source which should be announced publicly.  Also marks would be cut for wrong disclosures in the above mentioned forums. (***)  | 3 | Perception  |     |   |
| representative, their political party and ease of access to the representative  C Corruption Index 10 Score on perceived personal corruption of the representative  D Broad Measures 4 Score on overall satisfaction and improvement in quality of life  Total 40  4 Negative marking for new criminal cases registered during the year  5 Negative marking for Charge sheet  6 Negative marking for no annual pro-active disclosures by the elected representatives of Assets and Liabilities and Criminal  Total 40  For any new FIR registered during the year.  For any Charge sheet in a criminal case.  This can be done on own website, newspaper, Praja Website or any other source which should be announced publicly.  Also marks would be cut for wrong disclosures in the above mentioned forums. (**)   | Α | •   | 20  | Score on Public Services  |
| representative  D Broad Measures  4 Score on overall satisfaction and improvement in quality of life  Total  40  4 Negative marking for new criminal cases registered during the year  5 Negative marking for Charge sheet  6 Negative marking for no annual pro-active disclosures by the elected representatives of Assets and Liabilities and Criminal  representative  5 For any Charge sheet in a criminal case.  This can be done on own website, newspaper, Praja Website or any other source which should be announced publicly.  Also marks would be cut for wrong disclosures in the above mentioned forums. (***)   | В | Awareness & Accessibility   | 6   | representative, their political party and ease of access  |
| quality of life  Total  40  4 Negative marking for new criminal cases registered during the year  5 Negative marking for Charge sheet  6 Negative marking for no annual pro-active disclosures by the elected representatives of Assets and Liabilities and Criminal  40  For any new FIR registered during the year.  For any Charge sheet in a criminal case.  This can be done on own website, newspaper, Praja Website or any other source which should be announced publicly.  Also marks would be cut for wrong disclosures in the above mentioned forums. (**)  | С | Corruption Index  | 10  | ·   |
| 4 Negative marking for new criminal cases registered during the year  5 Negative marking for Charge sheet  6 Negative marking for no annual pro-active disclosures by the elected representatives of Assets and Liabilities and Criminal  -5 For any new FIR registered during the year.  | D | Broad Measures  | 4   |   |
| criminal cases registered during the year  5   |   | Total   | 40  |   |
| Charge sheet  Negative marking for no annual pro-active disclosures by the elected representatives of Assets and Liabilities and Criminal  This can be done on own website, newspaper, Praja Website or any other source which should be announced publicly.  Also marks would be cut for wrong disclosures in the above mentioned forums. (**)  | 4 | criminal cases registered   | -5  | For any new FIR registered during the year.   |
| no annual pro-active Praja Website or any other source which should be announced publicly. representatives of Assets Also marks would be cut for wrong disclosures in the above mentioned forums. (**)   | 5 |   | -5  | For any Charge sheet in a criminal case.  |
|  | 6 | no annual pro-active<br>disclosures by the elected<br>representatives of Assets<br>and Liabilities and Criminal | -5  | Praja Website or any other source which should be announced publicly.  Also marks would be cut for wrong disclosures in the |
| Total 100  |   | Total   | 100 |   |

- (\*) Sessions taken into account for this report card are 24th Feb 2015 to 22nd Dec 2015.
- (\*\*) This negative parameter on proactive disclosures has not been applied. But as one of the primary purpose of the Report Card is to promote transparency amongst elected representatives, it is imperative that they proactively provide personal information on their personal annual economic status and to emphasise their probity in public life, they should share every year their updated criminal record.

# 2. Parameters for Past Records as per Affidavit

Parameters for Past Records are based on information in election affidavit that includes educational, criminal and financial records of MLAs. Total eight Marks out of Maximum 100 marks are allocated for this parameter.

#### a. Education

If the elected representative has declared in his affidavit, education qualification as 10<sup>th</sup> pass or more than that then on the scale one mark is allocated, else zero marks are given.

As a developing 21st century country, basic modern education is an important criterion for human development. Even at lowest clerical jobs in the government, the government insists on a minimum educational level. Going by the same logic and the times, it is prudent that a similar yardstick be applied to our elected representatives. However, we also believe that the educational parameter should be given a minimal weightage in the overall scheme vis-a-vis other parameters, that are more crucial for judging performance of the elected representatives.

#### b. Income Tax

It is widely published and believed in India that annual income levels and wealth of those who are elected sees a manifold increase in the few years when they represent. On this parameter, marks are allocated only for declaring returns (one mark) and for possessing a PAN card (one mark), as per the affidavit.

#### c. Criminal Record

Criminalisation of politics is a sad reality. A significant number of elected representatives have a criminal record i.e. 1) they have FIRs registered against them; 2) charge sheets filled; and 3) even convictions given by the courts of law.

There is no excuse for not having moral probity in public life. It is the right of the citizens to have people representing them with no criminal records. Hence the scheme of ranking has taken into account marks for people with clean records:

- i. Those with absolutely no criminal FIRs registered are given five marks.
- ii. Those with FIRs registered against, with cases containing the following charges: murder, rape, molestation, riot and extortion are given zero marks.
- iii. Those with other FIRs registered against, other than those mentioned in No. ii above, are given three marks.

We have negative markings as explained in No. 5 ahead for other parameters related to crime records like charge sheet.

Kindly note that allocating scoring for each individual case would have been complex, instead scoring for cases after them being categorised as above seemed more logical and hence number of individual cases are not that important but the category of case needed for the scoring.

# 3. Parameters for Present Performance in the State Legislature

In an indirect, representative democracy like India's, citizens elect their representatives so that these representatives can represent them in the houses of legislation and deliberate on issues related to the citizens and form needed legislations under the guidelines of and using the mechanisms of the Constitution. Thus it is very clear that the weightages in the performance scale have to be more biased to these functions of the elected representatives i.e. of **Deliberation**.

#### a. Session Attendance

The mandate given by citizens to the representatives is to attend the business of the respective legislative houses. It is hence prudent that the representatives attend 100% or near to 100% sessions of their respective houses. Hence the marking as follows based on percentage of attendance: (1) 100% to 91% - 10 marks; (2) 90% to 76% - eight marks; (3) 75% to 61% - six marks; (4) 60% to 51% - four marks; and (5) below 50% - zero marks.

#### b. Number of Issues Raised

There cannot be really a set benchmark for the right number of issues raised that have to be asked by a representative. However given the range and complexity of issues that our country is facing, it is necessary for the representative to raise as many issues as they can, which are necessary for the citizens. Hence to stimulate the representatives to ask maximum number of issues raised the scale uses the percentile system for scoring.

Devices used for asking 'Issues Raised' that have been considered in the marking as per Delhi Assembly Rules:

- Calling Attention (Rule 54)
- Motion for Adjournment (Rule 59 65)
- Motions (Rule 107 117)
- · Resolutions / Private member Resolution (Rule 89)
- Short Duration Discussions (Rule 55 58)
- Short Notice Questions (Rule 32)
- Special Mention (Rule 280)
- Starred Questions (Rule 33)
- Unstarred Questions (Rule 33)
- Questions Involving Breach of Privilege and Contempt (Rule 66-83)

The marking for this section is out of a maximum 10 marks that the representative can get for being the person with the maximum number of issues raised. The marking here is done against Group Percentage Rank:

10 being the top most percentile and so on to the lowest.

# c. Importance of Issues Raised (Quality of Issues Raised)

It is not just the number of issues raised that are asked but also the quality of issues raised. The system for weightages here is designed as below:

## Step 1:

Issues are given certain weightages depending on them being prime functions of the State Legislature or of the Municipal bodies or the Centre. As explained ahead in weightages to issues raised.

|                                  | Weightage to Issues raise                           | d          |       |
|----------------------------------|---|------------|-------|
| Classification                   | Issues  | Weightages | Total |
|                                  | Civic (civic amenities such as roads, sewage, etc.) | 8          |       |
|                                  | Community Welfare                                   | 6          |       |
| Social Infrastructure            | Crime 5 Education 9                                 |            | 41    |
|                                  |   |            |       |
|                                  | Health  | 8          |       |
|                                  | Social cultural concerns                            | 5          |       |
|                                  | Energy  | 9          |       |
| Physical Infrastructure          | Transport   | 9          | 19    |
|                                  | Forest  | 1          |       |
| Economic Infrastructure          | Financial Institutions                              | 2          | 10    |
| LCOHOTHIC IIIII astructure       | Industries  | 8          |       |
|                                  | Revenue   | 6          | 18    |
| Governance/Policy Making         | Corruption & Scams                                  | 6          | 10    |
|                                  | Schemes / Policies                                  | 6          |       |
|                                  | Irrigation  | 4          | 9     |
| Agriculture/ Food Infrastructure | Agriculture   | 2          | 9     |
|                                  | Animal Husbandry                                    | 3          |       |
| Other                            | Other issues related                                | 3          | 3     |
|                                  |   |            | 100   |

#### Step 2:

Issues are categorised into:

- Centre based
- State based
- Municipal Corporation Delhi [Local Self Government (LSG)]
- Centre / State / Municipal Corporation Delhi

This Categorisation is based on the Seventh Schedule of the Constitution of India, the Government of National Capital Territory of Delhi Act, 1991 and the Delhi Municipal Corporation Act, 1957. Overall weightage is given respective in the ratio of 3:13:4:7 in the above categories.

Thus after applying weightage for a issue raised under Step 1 for a particular issue (for e.g. 9 for Muncipal Education), weightage under Step 2 (for e.g. 4 for LSG) is applied based on whether the issue is under the domain of state, local self government, centre or jointly under Centre / State / LSG.

Formula representation of the calculation done to determine importance of the issue raised by categorisation in seventh schedule

I -Weightage; Q - No. of Issues Raised on a particuler subject; T - Total; C - Category; M - Marks as per categorisation

$$(I1 * Q1) + (I1 * Q1) + .....(Inth * Qnth) = T1;$$

$$(I2 * Q2) + (I2 * Q2) + .....(Inth * Qnth) = T2$$

$$(I3 * Q3) + (I3 * Q3) + .....(Inth * Qnth) = T3;$$

$$T1 + T2 + T3 = Tx;$$

$$(T1 * C1) + (T2 * C2) + (T3 * C3) = TCy$$

$$TCx / Ty = M$$

Step 3:

The score in step 2 (M) is further weighted by score for Number of Issue Raised (Point C).

## Illustration for marking Importance of Issues Raised

If a MLA has asked a total of 5 issues: 1 related to crime under centre category, 2 related to civic-water supply under state category, 1 related to Drainage under Municipal Corporation Delhi and 1 related to community welfare under joint domain of Centre / State / Municipal; then the marking will be as below:

|                            | Centre<br>(3) | State<br>(13) | Municipal<br>(1) | C/S/M*<br>(7) |                      |
|----------------------------|---------------|---------------|------------------|---------------|----------------------|
| Crime (5)                  | 5*1=5         |               |                  |               |                      |
| Civic-Water Supply (8)     |               | 8*2=16        |                  |               |                      |
| Civic-Drainage (8)         |               |               | 8*1=8            |               |                      |
| Community Welfare (6)      |               |               |                  | 6*1=6         |                      |
| Total                      | 5             | 16            | 8                | 6             | 5+16+8+6=35          |
| Total * Category Weightage | 5*3=15        | 16*13=<br>208 | 8*4=32           | 6*7=42        | 15+208+32+42<br>=297 |

297/35 = 8

Assuming the score for number of issues raised is 3 out of 10.

- ∴ (((((8/27)×100)+((3/10)×100))/2)×27)/100=**8.29** out of maximum 27. So the MLA gets 8.29 Marks.
- (\*) Centre / State / Municipal Corporation Delhi

# d. Total Local Area Development Funds Utilised during Apr. 2015 to March 2016

MLAs get a Local Area Development Fund during their tenure. This fund they can spend as per their discretion on certain specified development work in their constituencies. It is necessary that the funds are utilised in a planned

phased manner to achieve optimal results. And this can only happen if the representative has a appropriate plan right from the start of their term and that they do not spend the fund in an adhoc manner and that not entirely towards the end of their terms without focus on the needs of their constituency.

Hence the calculation for the current financial year is done for the sanctioned fund of Rs. 4 crore approved till March 2016. (1) 100% (or more) to 91%-5; (2) 90% to 76% - 4; (3) 75% to 61% - 3; (4) 60% to 51% - 2; and(5) below 50% - 0.

## 4. Parameters for People's Perception as per Opinion Poll

Since perceived performance was given a weightage of 40 points, we divided it further in to 4 broad areas in order to evaluate the performance in detail. All these four areas were given differential weightage based to the importance in defining the MLAs performance. The weightages were divided in the following scheme:

- Perception of Public Services (impression of the people about the facilities in the area) was given a weightage of 20 points,
- Awareness & Accesibility of the MLA was given a weightage of 6 points,
- Corruption index was given a weightage of 10 points and
- Broad overall measures were given a weightage of 4 points

The rationale for giving the above scoring points was to give more importance to the key issues like facilities in the area & corruption as compared to MLA being aware and accessible or overall feel of the people being positive. This is because we believe that scoring positively overall or being popular is actually a function of your work in different areas. Hence, these areas should be given more importance than the overall satisfaction. Moreover a blanket overall performance for an individual may be good but when interrogated deeply about different traits the positives and negatives can be clearly pointed.

The next step after assigning weightages to four broad areas was to make sure that facilities which come under the state jurisdiction get more importance than the ones which come under the central government's jurisdiction or the local self government's jurisdiction. Hence the weightage for Perception of Public Services was further divided into a hierarchy of 3 levels to meet the desired objective. Level 1 included facilities which are more critical to state government whereas Level 3 included facilities that are more critical to central government or the local self government.

Level 1 – This level included areas like Traffic Jams & Congestion, Availability of public transport facilities, Availability of food through Ration shops Power supply, Water Supply, Pollution problems & Adequecy of public transport facility. It was given a weightage of 10 points.

- Level 2 This level included areas like Condition of Roads, Availability of public gardens, Hospitals & other Medical facilities, Appropriate Schools & Colleges, Water logging problems, Instances of crime and Availability of footpaths & pedestrian It was given a weightage of 7 points.
- Level 3 This level included areas like Law & Order situation and Cleanliness & Sanitation facilities. It was given a weightage of 3 points.

## Research Design:

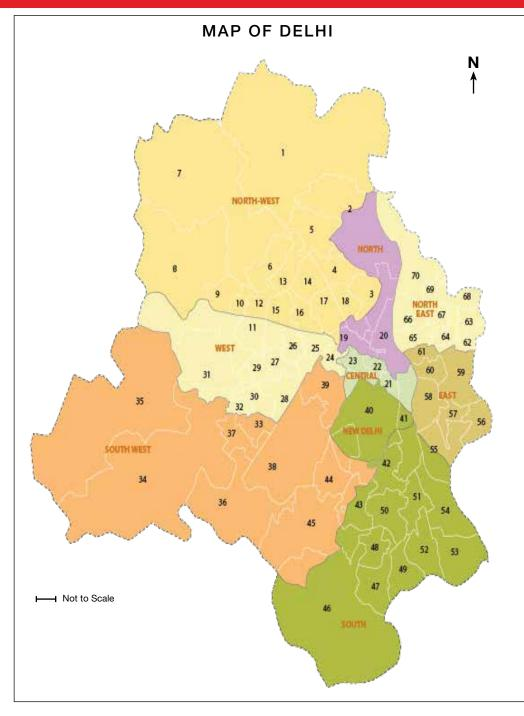
- A Member of Legislative Assembly, or MLA, is a representative elected by the voters of an electoral district to the Legislature of a State in the Indian system of Government. An electoral district (also known as a constituency) is a distinct territorial subdivision for holding a separate election for a seat in a legislative body.
- Winner of this seat in the constituency is termed as an MLA and has the power to manage the functioning of the constituency.
- In Delhi, each constituency has further been divided into councillor constituency wards and a municipal Councillor is elected to oversee the functioning of each ward. Hence, there is a clear delegation of responsibilities at the ground level.
- Since, our study focused on evaluating the performance of MLAs it was necessary to cover and represent all the assembly constituencies to which each of these MLAs belonged.
- Hence, we decided to cover a sample from each constituency. However, it is also known that constituencies differ in size as calculated in terms of area coverage and population. The number of the wards within each assembly constituency also differs.
- The total sample for the study covered for 69 MLA Assembly constituency(Excluding Cantt. constituency) = 29,950 respondents.
- Next step was to define the target group for the study. We finalised on covering within each ward:
  - Both Males & Females
  - 18 years and above (eligible to vote)
- Once the target group was defined, quotas for representing gender and age groups were set.
- The quotas were set on the basis of age and gender split available through Indian Readership Study, a large scale baseline study conducted nationally by Media Research Users Council (MRUC) & Hansa Research group.
- The required information was collected through face to face household interviews with the help of structured questionnaire.

- In order to meet the respondent, following sampling process was followed:
  - □ 2 3 prominent areas in the ward were identified and the sample was divided amongst them.
  - Respondents were intercepted in households in these areas and the required information was obtained from them.
- Sample composition of age & gender was corrected to match the universe profile using the baseline data from IRS.
- The final sample spread achieved for each assembly constituency is as follows:

#### Parameters of Evaluation:

While deciding the parameters of evaluation for a MLA, we wanted to make sure that we covered issues at both the state & central level and hence decided to capture the information on four important aspects. These were as follows:

- Impression of the people about different facilities in his/her area
  - Condition of Roads
  - Traffic jams & Congestion of roads
  - Availability of public gardens/open playgrounds
  - Availability of public transport facilities like Auto, Taxis & Buses
  - Availability of footpaths & pedertrian walking areas
  - Availability of public transport facilities
  - Availability of food through ration shops
  - Hospitals and other medical facilities
  - Appropriate schools and colleges
  - Power Supply
  - Water Supply
  - Water Logging during rainy season
  - Pollution problems
  - Instances of Crime
  - Law & Order situation
  - □ Cleanliness & Sanitation facilities
- Awareness & Accessibility of the MLA
- Perception of corruption for MLA
- Broad overall measures like overall satisfaction with MLA & improvement in quality of life because of MLA.



| 1         Narela         595           2         Burari         437           3         Timarpur         375           4         Adarsh Nagar         392           5         Badli         390           6         Rithala         487           7         Bawana (SC)         400           8         Mundka         404           9         Kirari         442           10         Sultan Pur Majra (SC)         482 (SC)           11         Nangloi Jat         458           12         Mangol Puri (SC)         386           13         Rohini         552           14         Shalimar Bagh         472           15         Shakurbasti         412           16         Tri Nagar         400           17         Wazirpur         371           18         Model Town         499           19         Sadar Bazar         443           20         Chandi Chowk         469           21         Matia Mahal         404           22         Ballimaran         501           23         Karol Bagh         399           24   | Constituency<br>No. | Constituency<br>Name | Sample<br>Size |
|--|---------------------|----------------------|----------------|
| 3 Timarpur 375 4 Adarsh Nagar 392 5 Badli 390 6 Rithala 487 7 Bawana (SC) 400 8 Mundka 404 9 Kirari 442 10 Sultan Pur Majra (SC) 386 11 Nangloi Jat 458 12 Mangol Puri (SC) 386 13 Rohini 552 14 Shalimar Bagh 472 15 Shakurbasti 412 16 Tri Nagar 400 17 Wazirpur 371 18 Model Town 499 19 Sadar Bazar 443 20 Chandi Chowk 469 21 Matia Mahal 404 22 Ballimaran 501 23 Karol Bagh 399 24 Patel Nagar (SC) 399 25 Moti Nagar 405 26 Madipur 406 27 Rajouri Garden 403 28 Hari Nagar 461 29 Tilak Nagar 425 30 Janakpuri 465  | 1                   | Narela               | 595            |
| 4         Adarsh Nagar         392           5         Badli         390           6         Rithala         487           7         Bawana (SC)         400           8         Mundka         404           9         Kirari         442           10         Sultan Pur Majra (SC)         482 (SC)           11         Nangloi Jat         458           12         Mangol Puri (SC)         386           13         Rohini         552           14         Shalimar Bagh         472           15         Shakurbasti         412           16         Tri Nagar         400           17         Wazirpur         371           18         Model Town         499           19         Sadar Bazar         443           20         Chandi Chowk         469           21         Matia Mahal         404           22         Ballimaran         501           23         Karol Bagh         399           24         Patel Nagar (SC)         399           25         Moti Nagar         405           26         Madipur         406  | 2                   | Burari               | 437            |
| 5         Badli         390           6         Rithala         487           7         Bawana (SC)         400           8         Mundka         404           9         Kirari         442           10         Sultan Pur Majra (SC)         482 (SC)           11         Nangloi Jat         458           12         Mangol Puri (SC)         386           13         Rohini         552           14         Shalimar Bagh         472           15         Shakurbasti         412           16         Tri Nagar         400           17         Wazirpur         371           18         Model Town         499           19         Sadar Bazar         443           20         Chandi Chowk         469           21         Matia Mahal         404           22         Ballimaran         501           23         Karol Bagh         399           24         Patel Nagar (SC)         399           25         Moti Nagar         405           26         Madipur         406           27         Rajouri Garden         403   | 3                   | Timarpur             | 375            |
| 6 Rithala 487 7 Bawana (SC) 400 8 Mundka 404 9 Kirari 442 10 Sultan Pur Majra (SC) 482 (SC) 482 11 Nangloi Jat 458 12 Mangol Puri (SC) 386 13 Rohini 552 14 Shalimar Bagh 472 15 Shakurbasti 412 16 Tri Nagar 400 17 Wazirpur 371 18 Model Town 499 19 Sadar Bazar 443 20 Chandi Chowk 469 21 Matia Mahal 404 22 Ballimaran 501 23 Karol Bagh 399 24 Patel Nagar (SC) 399 25 Moti Nagar 405 26 Madipur 406 27 Rajouri Garden 403 28 Hari Nagar 461 29 Tilak Nagar 425 30 Janakpuri 465   | 4                   | Adarsh Nagar         | 392            |
| 7         Bawana (SC)         400           8         Mundka         404           9         Kirari         442           10         Sultan Pur Majra (SC)         482           11         Nangloi Jat         458           12         Mangol Puri (SC)         386           13         Rohini         552           14         Shalimar Bagh         472           15         Shakurbasti         412           16         Tri Nagar         400           17         Wazirpur         371           18         Model Town         499           19         Sadar Bazar         443           20         Chandi Chowk         469           21         Matia Mahal         404           22         Ballimaran         501           23         Karol Bagh         399           24         Patel Nagar (SC)         399           24         Patel Nagar (SC)         399           25         Moti Nagar         405           26         Madipur         406           27         Rajouri Garden         403           28         Hari Nagar         461 <td>5</td> <td>Badli</td> <td>390</td> | 5                   | Badli                | 390            |
| 8         Mundka         404           9         Kirari         442           10         Sultan Pur Majra (SC)         482           11         Nangloi Jat         458           12         Mangol Puri (SC)         386           13         Rohini         552           14         Shalimar Bagh         472           15         Shakurbasti         412           16         Tri Nagar         400           17         Wazirpur         371           18         Model Town         499           19         Sadar Bazar         443           20         Chandi Chowk         469           21         Matia Mahal         404           22         Ballimaran         501           23         Karol Bagh         399           24         Patel Nagar (SC)         399           25         Moti Nagar         405           26         Madipur         406           27         Rajouri Garden         403           28         Hari Nagar         461           29         Tilak Nagar         425           30         Janakpuri         465 <td>6</td> <td>Rithala</td> <td>487</td>     | 6                   | Rithala              | 487            |
| 9         Kirari         442           10         Sultan Pur Majra (SC)         482           11         Nangloi Jat         458           12         Mangol Puri (SC)         386           13         Rohini         552           14         Shalimar Bagh         472           15         Shakurbasti         412           16         Tri Nagar         400           17         Wazirpur         371           18         Model Town         499           19         Sadar Bazar         443           20         Chandi Chowk         469           21         Matia Mahal         404           22         Ballimaran         501           23         Karol Bagh         399           24         Patel Nagar (SC)         399           25         Moti Nagar         405           26         Madipur         406           27         Rajouri Garden         403           28         Hari Nagar         461           29         Tilak Nagar         425           30         Janakpuri         465   | 7                   | Bawana (SC)          | 400            |
| 10 Sultan Pur Majra (SC)  11 Nangloi Jat 458  12 Mangol Puri (SC) 386  13 Rohini 552  14 Shalimar Bagh 472  15 Shakurbasti 412  16 Tri Nagar 400  17 Wazirpur 371  18 Model Town 499  19 Sadar Bazar 443  20 Chandi Chowk 469  21 Matia Mahal 404  22 Ballimaran 501  23 Karol Bagh 399  24 Patel Nagar (SC) 399  25 Moti Nagar 405  26 Madipur 406  27 Rajouri Garden 403  28 Hari Nagar 425  30 Janakpuri 465  | 8                   | Mundka               | 404            |
| (SC)         11       Nangloi Jat       458         12       Mangol Puri (SC)       386         13       Rohini       552         14       Shalimar Bagh       472         15       Shakurbasti       412         16       Tri Nagar       400         17       Wazirpur       371         18       Model Town       499         19       Sadar Bazar       443         20       Chandi Chowk       469         21       Matia Mahal       404         22       Ballimaran       501         23       Karol Bagh       399         24       Patel Nagar (SC)       399         25       Moti Nagar       405         26       Madipur       406         27       Rajouri Garden       403         28       Hari Nagar       461         29       Tilak Nagar       425         30       Janakpuri       465  | 9                   | Kirari               | 442            |
| 12       Mangol Puri (SC)       386         13       Rohini       552         14       Shalimar Bagh       472         15       Shakurbasti       412         16       Tri Nagar       400         17       Wazirpur       371         18       Model Town       499         19       Sadar Bazar       443         20       Chandi Chowk       469         21       Matia Mahal       404         22       Ballimaran       501         23       Karol Bagh       399         24       Patel Nagar (SC)       399         25       Moti Nagar       405         26       Madipur       406         27       Rajouri Garden       403         28       Hari Nagar       461         29       Tilak Nagar       425         30       Janakpuri       465  | 10                  |                      | 482            |
| 13         Rohini         552           14         Shalimar Bagh         472           15         Shakurbasti         412           16         Tri Nagar         400           17         Wazirpur         371           18         Model Town         499           19         Sadar Bazar         443           20         Chandi Chowk         469           21         Matia Mahal         404           22         Ballimaran         501           23         Karol Bagh         399           24         Patel Nagar (SC)         399           25         Moti Nagar         405           26         Madipur         406           27         Rajouri Garden         403           28         Hari Nagar         461           29         Tilak Nagar         425           30         Janakpuri         465  | 11                  | Nangloi Jat          | 458            |
| 14       Shalimar Bagh       472         15       Shakurbasti       412         16       Tri Nagar       400         17       Wazirpur       371         18       Model Town       499         19       Sadar Bazar       443         20       Chandi Chowk       469         21       Matia Mahal       404         22       Ballimaran       501         23       Karol Bagh       399         24       Patel Nagar (SC)       399         25       Moti Nagar       405         26       Madipur       406         27       Rajouri Garden       403         28       Hari Nagar       461         29       Tilak Nagar       425         30       Janakpuri       465  | 12                  | Mangol Puri (SC)     | 386            |
| 15 Shakurbasti 412 16 Tri Nagar 400 17 Wazirpur 371 18 Model Town 499 19 Sadar Bazar 443 20 Chandi Chowk 469 21 Matia Mahal 404 22 Ballimaran 501 23 Karol Bagh 399 24 Patel Nagar (SC) 399 25 Moti Nagar 405 26 Madipur 406 27 Rajouri Garden 403 28 Hari Nagar 461 29 Tilak Nagar 425 30 Janakpuri 465   | 13                  | Rohini               | 552            |
| 16       Tri Nagar       400         17       Wazirpur       371         18       Model Town       499         19       Sadar Bazar       443         20       Chandi Chowk       469         21       Matia Mahal       404         22       Ballimaran       501         23       Karol Bagh       399         24       Patel Nagar (SC)       399         25       Moti Nagar       405         26       Madipur       406         27       Rajouri Garden       403         28       Hari Nagar       461         29       Tilak Nagar       425         30       Janakpuri       465  | 14                  | Shalimar Bagh        | 472            |
| 17     Wazirpur     371       18     Model Town     499       19     Sadar Bazar     443       20     Chandi Chowk     469       21     Matia Mahal     404       22     Ballimaran     501       23     Karol Bagh     399       24     Patel Nagar (SC)     399       25     Moti Nagar     405       26     Madipur     406       27     Rajouri Garden     403       28     Hari Nagar     461       29     Tilak Nagar     425       30     Janakpuri     465   | 15                  | Shakurbasti          | 412            |
| 18         Model Town         499           19         Sadar Bazar         443           20         Chandi Chowk         469           21         Matia Mahal         404           22         Ballimaran         501           23         Karol Bagh         399           24         Patel Nagar (SC)         399           25         Moti Nagar         405           26         Madipur         406           27         Rajouri Garden         403           28         Hari Nagar         461           29         Tilak Nagar         425           30         Janakpuri         465   | 16                  | Tri Nagar            | 400            |
| 19 Sadar Bazar 443 20 Chandi Chowk 469 21 Matia Mahal 404 22 Ballimaran 501 23 Karol Bagh 399 24 Patel Nagar (SC) 399 25 Moti Nagar 405 26 Madipur 406 27 Rajouri Garden 403 28 Hari Nagar 461 29 Tilak Nagar 425 30 Janakpuri 465   | 17                  | Wazirpur             | 371            |
| 20       Chandi Chowk       469         21       Matia Mahal       404         22       Ballimaran       501         23       Karol Bagh       399         24       Patel Nagar (SC)       399         25       Moti Nagar       405         26       Madipur       406         27       Rajouri Garden       403         28       Hari Nagar       461         29       Tilak Nagar       425         30       Janakpuri       465  | 18                  | Model Town           | 499            |
| 21       Matia Mahal       404         22       Ballimaran       501         23       Karol Bagh       399         24       Patel Nagar (SC)       399         25       Moti Nagar       405         26       Madipur       406         27       Rajouri Garden       403         28       Hari Nagar       461         29       Tilak Nagar       425         30       Janakpuri       465  | 19                  | Sadar Bazar          | 443            |
| 22     Ballimaran     501       23     Karol Bagh     399       24     Patel Nagar (SC)     399       25     Moti Nagar     405       26     Madipur     406       27     Rajouri Garden     403       28     Hari Nagar     461       29     Tilak Nagar     425       30     Janakpuri     465   | 20                  | Chandi Chowk         | 469            |
| 23       Karol Bagh       399         24       Patel Nagar (SC)       399         25       Moti Nagar       405         26       Madipur       406         27       Rajouri Garden       403         28       Hari Nagar       461         29       Tilak Nagar       425         30       Janakpuri       465   | 21                  | Matia Mahal          | 404            |
| 24     Patel Nagar (SC)     399       25     Moti Nagar     405       26     Madipur     406       27     Rajouri Garden     403       28     Hari Nagar     461       29     Tilak Nagar     425       30     Janakpuri     465   | 22                  | Ballimaran           | 501            |
| 25       Moti Nagar       405         26       Madipur       406         27       Rajouri Garden       403         28       Hari Nagar       461         29       Tilak Nagar       425         30       Janakpuri       465   | 23                  | Karol Bagh           | 399            |
| 26       Madipur       406         27       Rajouri Garden       403         28       Hari Nagar       461         29       Tilak Nagar       425         30       Janakpuri       465   | 24                  | Patel Nagar (SC)     | 399            |
| 27       Rajouri Garden       403         28       Hari Nagar       461         29       Tilak Nagar       425         30       Janakpuri       465  | 25                  | Moti Nagar           | 405            |
| 28         Hari Nagar         461           29         Tilak Nagar         425           30         Janakpuri         465  | 26                  | Madipur              | 406            |
| 29         Tilak Nagar         425           30         Janakpuri         465  | 27                  | Rajouri Garden       | 403            |
| 30 Janakpuri 465   | 28                  | Hari Nagar           | 461            |
|  | 29                  | Tilak Nagar          | 425            |
| Od Vilenguei 000   | 30                  | Janakpuri            | 465            |
| 31 vikaspuri 366   | 31                  | Vikaspuri            | 366            |
| 32 Uttam Nagar 449   | 32                  | Uttam Nagar          | 449            |
| 33 Dwarka 429  | 33                  | Dwarka               | 429            |
| 34 Matiala 417   | 34                  | Matiala              | 417            |
| 35 Najafgarh 405   | 35                  | Najafgarh            | 405            |

| Constituency<br>No. | Constituency<br>Name | Sample<br>Size |
|---------------------|----------------------|----------------|
| 36                  | Bijwasan             | 503            |
| 37                  | Palam                | 414            |
| 39                  | Rajinder Nagar       | 407            |
| 40                  | New Delhi            | 318            |
| 41                  | Jangpura             | 589            |
| 42                  | Kasturba Nagar       | 364            |
| 43                  | Malviya Nagar        | 421            |
| 44                  | R K Puram            | 382            |
| 45                  | Mehrauli             | 489            |
| 46                  | Chhatarpur           | 395            |
| 47                  | Deoli (SC)           | 403            |
| 48                  | Ambedkar Nagar       | 444            |
| 49                  | Sangam Vihar         | 420            |
| 50                  | Greater Kailash      | 430            |
| 51                  | Kalkaji              | 458            |
| 52                  | Tuglakabad           | 441            |
| 53                  | Badarpur             | 519            |
| 54                  | Okhla                | 574            |
| 55                  | Trilokpuri           | 389            |
| 56                  | Kondli               | 402            |
| 57                  | Patparganj           | 427            |
| 58                  | Laxmi Nagar          | 424            |
| 59                  | Vishwas Nagar        | 420            |
| 60                  | Krishna Nagar        | 403            |
| 61                  | Gandhi Nagar         | 397            |
| 62                  | Shahdara             | 399            |
| 63                  | Seema puri           | 382            |
| 64                  | Rohtas Nagar         | 475            |
| 65                  | Seelampur            | 413            |
| 66                  | Ghonda               | 380            |
| 67                  | Babarpur             | 561            |
| 68                  | Gokalpur             | 424            |
| 69                  | Mustafabad           | 408            |
| 70                  | Karawal Nagar        | 475            |

Note: Survey is not conducted for constituency no. 38 (Cantonment)

#### Illustration of Scorecard for an MLA:

| Sr.<br>No. | Parameters  | Broad Groupings              | Scores | Maximum<br>Score |
|------------|---|------------------------------|--------|------------------|
| 1          | Recall for party name to which the MLA belongs                          | Awareness & Accessibility    | 77     | 100              |
| 2          | Recall for name of the MLA  | Awareness & Accessibility    | 76     | 100              |
| 3          | Accessibility of the MLA  | Awareness & Accessibility    | 69     | 100              |
| 4          | Satisfaction with the MLA   | Broad overall measures       | 59     | 100              |
| 5          | Improvement in Lifestyle  | Broad overall measures       | 69     | 100              |
| 6          | Corruption  | Corruption Index             | 72     | 100              |
| 7          | Power Supply  | Impression of people-Level 1 | 54     | 100              |
| 8          | Instances of Crime  | Impression of people-Level 2 | 61     | 100              |
| 9          | Law & Order situation   | Impression of people-Level 3 | 59     | 100              |
| 10         | Availability of food through ration shops                               | Impression of people-Level 1 | 61     | 100              |
| 11         | Pollution problems  | Impression of people-Level 1 | 78     | 100              |
| 12         | Hospitals and other medical facilities                                  | Impression of people-Level 2 | 67     | 100              |
| 13         | Appropriate schools and colleges  | Impression of people-Level 2 | 68     | 100              |
| 14         | Condition of Roads  | Impression of people-Level 2 | 63     | 100              |
| 15         | Traffic jams & Congestion of roads                                      | Impression of people-Level 1 | 76     | 100              |
| 16         | Availability of public gardens / open playgrounds                       | Impression of people-Level 2 | 56     | 100              |
| 17         | Availability of public transport facilities like<br>Auto, Taxis & Buses | Impression of people-Level 1 | 58     | 100              |
| 18         | Adequacy of public transport facility                                   | Impression of people-Level 1 | 76     | 100              |
| 19         | Availability of footpaths and pedestrian walking areas                  | Impression of people-Level 2 | 57     | 100              |
| 20         | Water Supply  | Impression of people-Level 1 | 77     | 100              |
| 21         | Water Logging during rainy season                                       | Impression of people-Level 2 | 79     | 100              |
| 22         | Cleanliness & Sanitation facilities                                     | Impression of people-Level 3 | 66     | 100              |

#### Scores of Netted Variables

| Sr.<br>No. | Netted Variables             | Weightage Assigned | Scores | Maximum<br>Score |
|------------|------------------------------|--------------------|--------|------------------|
| 1          | Awareness & Accessibility    | 6                  | 74     | 100              |
| 2          | Broad Overall Measures       | 4                  | 64     | 100              |
| 3          | Corruption Index             | 10                 | 72     | 100              |
| 4          | Impression of people-Level 1 | 10                 | 69     | 100              |
| 5          | Impression of people-Level 2 | 7                  | 64     | 100              |
| 6          | Impression of people-Level 3 | 3                  | 63     | 100              |

# **Weighted Final Scores**

Perceived performance of the MLA =

((6\*74)+(4\*64)+(10\*72)+(10\*69)+(7\*64)+(3\*63))/100 = 27.4 out of 40

This score was further added with the performance on hard parameters and a composite score for each MLA was derived.

# Weighting the data:

When conducting a survey, it is common to compare the figures obtained in a sample with universe or population values. These values may come from the same survey from a different time period or from other sources.

In this case, we compared the age & gender compositions achieved in our survey with the similar compositions in IRS study (Indian Readership Survey). In the process, minor deviations for demographics were corrected.

Hence, weighting not only helped us to remove the demographic skews from our sample data but also ensured that the representation of demography was correct.

# 5. Parameters for Negative Marking

# Negative marking for new FIR cases registered

If there has been a new FIR registered against the elected representative after his election then this happens to be a matter of concern; and hence out of the marks earned by the representative, five marks would be deducted.

Do note that in the process of allocating marks does not take into account number of new criminal FIR cases, but simply takes into account even a single occurrence for allocating marks based on the severity of the crime.

## Negative marking for Charge Sheet registered

A charge sheet signifies prima facie evidence in the case. This is again a serious concern for moral probity of the representative. Hence out of the marks earned by the representative, five marks would be deducted.

Do note that in the process of allocating marks does not take into account number of criminal charge sheets, but simply takes into account even a single occurrence for allocating marks based on the severity of the crime.

# Negative marking for no annual pro-active disclosures by the elected representatives of Assets and Liabilities and Criminal record

As per the election commission norms the candidate standing for elections have to file an affidavit detailing amongst other things, their own asset and liabilities and criminal records. The candidate who gets elected later, does not share this information with his constituency or the election commission until and unless he/she stands for re-election or for a new election on different seat or post. However given the need of the time, we feel that it is necessary that the elected representatives proactively make their assets and liabilities (income status) and criminal records available to their constituencies at the end of every financial year when they are representing. This can be done through Newspapers or other Public Medias or through their own Websites or through Praja Website. This will bring larger transparency.

# THE FOUR LION TORCH

The four lions of the Ashoka Pillar, symbolizing power, courage, pride and confidence are the ethos behind the Indian Republic as embedded in our Constitution. We salute the top 3 ranking MLAs of Delhi as torch bearers of this idea. They have topped the list by on an objective ranking system as explained earlier in this report card, performing more efficiently relative to their peers. Jai Hind.



Trophy 1 - The Best Elected Representative as per Praja Matrix of Ranking Performance of MLAs.

- Trophy 2 The Second Best Elected Representative as per Praja Matrix of Ranking Performance of MLAs.
- **Trophy 3** The Third Best Elected Representative as per Praja Matrix of Ranking Performance of MLAs.



